Biodiversity Risk and Benefit Assessment

for Brown trout (Salmo trutta) in South Africa



Prepared in Accordance with Section 14 of the Alien and Invasive Species Regulations, 2014 (Government Notice R 598 of 01 August 2014), promulgated in terms of the National Environmental Management: Biodiversity Act 10 of 2004.

September 2019

Document Title	Biodiversity Risk and Benefit Assessment for
	Brown trout (Salmo trutta) in South Africa.
Edition Date	September 2019
Prepared For	Directorate: Sustainable Aquaculture
	Management
	Department of Environment, Forestry and
	Fisheries
	Private Bag X2
	Roggebaai, 8001
	www.daff.gov.za/daffweb3/Branches/Fisheries-
	Management/Aquaculture-and-Economic-
	<u>Development</u>
Originally Prepared By	Dr B. Clark
(2012)	Anchor Environmental Consultants
Reviewed, Updated and	Mr. E. Hinrichsen
Recompiled By	AquaEco as commisioned by Ecosense
(2019)	

CONTENT

	EXECUTIVE SUMMARY 4		
LIST	ſ OF FIGURES	7	
LIST	ſ OF TABLES	. 8	
1.	INTRODUCTION	10	
2.	PURPOSE OF THIS RISK ASSESSMENT	10	
3.	THE RISK ASSESSMENT PRACTITIONERS	11	
4.	NATURE OF THE USE OF BROWN TROUT	12	
5.	REASONS FOR FARMING WITH BROWN TROUT	13	
6.	LEGAL CONTEXT	14	
6.1.	CATEGORIZATION OF ALIEN AND INVASIVE SPECIES	14	
6.2.	STATUTORY CLASSIFICATION OF BROWN TROUT	16	
6.3.	LIST OF RESTRICTED ACTIVITIES	18	
7.	TARGET SPECIES: BROWN TROUT	19	
7.1.	ТАХОЛОМҮ	19	
7.2.	ORIGINATING ENVIRONMENT	22	
7.3.	KEY PHYSIOLOGICAL CHARACTERISTICS	23	
7.4.	REPRODUCTION	24	
7.5.	DIETARY ASPECTS	25	
7.6.	ENVIRONMENTAL TOLERANCES	25	
	NATURAL ENEMIES, PREDATORS AND COMPETITORS		
7.8.	POTENTIAL TO HYBRIDISE	26	
7.9.	PERSISTENCE AND INVASIVENESS	26	
7.10	. HISTORY OF TRANSLOCATION AND CULTIVATION	28	
7.11	. ABILITY TO CREATE ECOSYSTEM CHANGE	31	
7.12	PROBABILITY OF NATURALISATION	32	
7.13	. POSSIBLE IMPACTS ON BIODIVERSITY	33	
7.14	. POSSIBLE IMPACTS ON OTHER NATURAL RESOURCES	34	
7.15	BROWN TROUT AS A VECTOR OF OTHER ALIEN SPECIES	34	
8.	THE RECEIVING ENVIRONMENT	35	
8.1.	CLIMATE AND HABITAT MATCH	35	
8.2.	TOOLS TO IDENTIFY SENSITIVE AREAS	37	
9.	THEORY BEHIND ECOLOGICAL RISK ASSESSMENT	38	
9.1.	THE PRECAUTIONARY AND OTHER PRINCIPLES	39	
9.2. METHODOLOGY IN THE RISK ASSESSMENT			
9.3.	THE RISK PATHWAY	43	
9.4. SCALES AND CATEGORISATION OF RISK			
9.5.	PERCEPTION OF RISK	48	

9.6. RISK COMMUNICATION	49
10. SPECIFIC FRAMEWORK ASSESSMENT FOR BROWN TROUT	49
10.1. INVENTORY OF POTENTIAL PATHWAYS AND RISKS	50
10.2. DISCUSSION OF RISK PATHWAYS	50
10.2.1. THE PATHWAY OF ESCAPE	51
10.2.2. THE PATHWAY OF DISEASE	55
10.3. DISCUSSION OF RISK ENDPOINTS	56
10.3.1. PHYSICAL ABIOTIC DAMAGE TO THE ENVIRONMENT	56
10.3.2. PREDATOR DISPLACEMENT	56
10.3.3. COMPETITION - FOOD, HABITAT & OTHER RESOURCES	57
10.3.4. HYBRIDIZATION	58
10.3.5. IMPACT ON PREY SPECIES	58
10.3.6. EFFECTS OF DISEASE	58
10.4. ASSESSMENT SCORING OF RISK LEVELS	60
10.4.1. RISK PATHWAYS	60
10.4.2. RISK ENDPOINTS/IMPACTS	63
10.5. SUMMARY OF RISK PROFILE	65
11. KEY ECONOMIC, SOCIAL AND SOCIETAL CONSIDERATIONS	70
12. BALANCED COST OF ERADICATION	72
13. RISK MONITORING	73
14. RISK CONTROL MEASURES AND MITIGATION	74
15. BENEFIT / RISK TRADE-OFF	77
16. RECOMMENDATIONS	77
17. CONCLUSION	78

LIST OF APPENDICES

Appendix A: Risk Scoring Methodology for Brown trout and guidance supplied by the F-ISK toolkit (Copp *et al.* 2008).

EXECUTIVE SUMMARY

Internationally, alien species provide a valuable food source and an economic opportunity in both the fisheries and aquaculture sectors (Bartley 2006). In South Africa, aquaculture is composed of a blend of indigenous and non-indigenous species. However, breeding and domestication of indigenous species requires time, technological and financial resources, whilst there are already alien species with proven aquaculture potential that could be utilized for food production and job creation. There is, however, an environmental risk associated with the uncontrolled introduction and use of alien species and consideration must be given to the potential benefits and risks associated with their use. Internationally, mechanisms and management practices exist to assist with the responsible use and control of alien species in aquaculture and fisheries.

This Biodiversity Risk and Benefit Assessment (BRBA) has been conducted and documented in relation to the import, propagation and grow out of Brown trout (*Salmo trutta*) in South Africa.

The Department of Environment, Forestry and Fisheries (DEFF), as the lead agent for aquaculture management and development, appointed Anchor Environmental in August 2012 to conduct a Biodiversity Risk and Benefit Assessment (BRBA) for the use of Brown trout in South Africa. In 2018, AquaEco has been appointed to review, update and recompile this risk assessment.

The aim of this assessment was to consider the appropriateness (benefit) of the use of the exotic Brown trout (*Salmo trutta*) for aquaculture in South Africa, in relation to the potential effectiveness of management measures for ecologically sustainable development of the sector. This will assist the DEFF and other relevant competent authorities in taking informed decisions regarding the promotion and regulation of this alien and invasive species. The document not only serves as a broad high-level assessment to be applied in the context of new applications and regulation of the import and culture of Brown trout in South Africa, but also contributes to the development of environmental norms and standards for the culture of the species.

The assessment has been conducted in accordance with the risk assessment framework for such assessments contained in the Alien and Invasive Species (AIS) Regulations (Government Notice R 598 of August 2014) and the National Environmental Management: Biodiversity Act 10 of 2004.

The risk assessment investigated the taxonomy, key characteristics, dietary aspects and history of Brown trout culture, while considering its native environment in Europe. It was found that Brown trout is a highly fecund, persistent and potentially invasive species, but that these traits depend on suitable environmental conditions (especially water temperature).

A detailed methodology was followed in the identification and assessment of risks, which included the scoring of each risk pathway and resulting ecological endpoint in categories of probability, severity, scope, permanence, confidence, potential for monitoring and potential for mitigation.

The identified pathways that could facilitate risks include:

- The pathways of escape, via various potential routes that include:
 - Escape during transit of stock from a supplier;
 - Escape via the inflow water;
 - Escape via the outflow water;
 - Escape due to poor design, system malfunction or poor maintenance;
 - Escape through deliberate human actions such as theft or human error;
 - Escape through predation, where fish are preyed upon and removed as live specimens to the surrounding environment; and
 - Escape caused by natural disasters such as flooding.
- The diverse pathways related to the potential transfer of disease.

The identified risk endpoints include:

- The potential for Brown trout to cause physical (abiotic) damage to the aquatic environment;
- The potential for Brown trout to cause predator displacement in the environment;
- The potential for Brown trout to impact on prey species;

- The potential for Brown trout to compete for food, habitat niches and other resources; and
- The potential threat of new or novel diseases carried into the environment by Brown trout as a vector either directly or indirectly.

During the assessment, it was found that the overall ecological risk profile for Brown trout was low to moderate, apart from the risk of predation by Brown trout on other aquatic species, which is high. The potential for monitoring and mitigation was found to be high, particularly as this related to the prevention of escape.

Key economic and social matters were considered in a balanced manner in conjunction with the potential ecological risks. It was found that Brown trout is limited in its contribution to the commercial aquaculture sector in South Africa, but that the species has a following for recreational angling purposes. The establishment of a formal and lawful means of using Brown trout will contribute to the ecologically responsible use of this species.

Several measures have been proposed for the monitoring and mitigation of the potential risks, and these could be included as conditions related to the issue of permits.

LIST OF FIGURES

- Figure 1: Global map showing the natural and introduced range for Rainbow trout (*Oncorhynchus mykiss*), Brown trout (*Salmo trutta*) and Brook trout (*Salvelinus fontinalis*)
- Figure 2: Brown trout (Salmo trutta).
- Figure 3: International production of Brown trout in tonnage and value between 1975 and 2016 (FAO - Fisheries and Aquaculture Information and Statistics Service).
- Figure 4: Collective distribution of Rainbow trout (*Oncorhynchus mykiss*) and Brown trout (*Salmo trutta*) in South Africa from a stakeholder assessment by the South African National Biodiversity Institute (SANBI).
- Figure 5: Ecoregions of South Africa.
- Figure 6: Schematic illustration of the risk assessment process and the dependency of endpoint risk on the pathway.

LIST OF TABLES

- Table 1: Categories of risk probability: Probability of a risk or stressor occurring.
- Table 2:Categories of risk severity: Severity of the effects of the stressor on the
endpoint.
- Table 3:Categories of risk scope or scale: Scope or scale of the effects of the
stressor on the endpoint (i.e. geographic extent).
- Table 4:Categories of permanence or longevity: Permanence or longevity of the
effects of the stressor on the endpoint.
- Table 5: Categories of uncertainty (or certainty and confidence): Uncertainty in the analysis of risks, stressors and endpoints and the interrelationships between these.
- Table 6:Categories of monitoring: Monitoring of the effects of the stressor on the
endpoint within reasonable time and cost.
- Table 7:Categories of mitigation: Mitigation of the effects of the stressor on the
endpoint within reasonable time and cost.
- Table 8:
 Example of a matrix indicating all categories and scales of risk.
- Table 9:Symptoms of the diseases/parasites which commonly infect Brown trout
(modified from FAO 2012).
- Table 10: Risk pathway characterisation related to escape during transport and transit.
- Table 11:
 Risk pathway characterisation related to escape through the inflow water.
- Table 12:
 Risk pathway characterisation related to escape through the outflow water.
- Table 13:Risk pathway characterisation related to escape through poor design,system malfunction and/or poor maintenance.
- Table 14:Risk pathway characterisation related to escape through theft or human
error.
- Table 15:
 Risk pathway characterisation related to escape through predation.
- Table 16:
 Risk pathway characterisation related to escape through natural disasters.
- Table 17:
 Risk pathway characterisation related to spread of novel diseases.
- Table 18: Risk endpoint characterisation related to physical damage to the environment.

- Table 19: Risk endpoint characterisation related to predator competition and displacement.
- Table 20:Risk endpoint characterisation related to competition for food, habitat and
other resources.
- Table 21: Risk endpoint characterisation related to impacts on prey species.
- Table 22:
 Risk endpoint characterisation related to disease and pathogens.
- Table 23:
 Risk profile characterised by risk pathways and risk endpoints.
- Table 24:Numeric values associated with risk characterisation.
- Table 25:Score allocation to the risk profile before mitigation.

1. INTRODUCTION

This Biodiversity Risk and Benefit Assessment (BRBA) pertains to the import, propagation and grow out of Brown trout (*Salmo trutta*) in South Africa.

The BRBA has been structured in accordance with the framework provided in the Alien and Invasive Species (AIS) Regulations (Government Notice R 598 of 01 August 2014)¹, promulgated in terms of Section 97(1) of the National Environmental Management: Biodiversity Act 10 of 2004 (NEMBA).

At date of publication, this BRBA will be recognised as a national reference work related to the ecological risks and potential benefits of importing, propagating and growing Brown trout in South Africa. In this regard it replaces all preceding risk assessment documents and frameworks for the species.

2. PURPOSE OF THIS RISK ASSESSMENT

The purpose of this BRBA lies primarily in providing an information framework that can aid in determining the ecological risks and potential benefits of importing, propagating and growing Brown trout in South Africa. This framework sets out to provide information to assist decision making regarding the use and permitting of this species.

The BRBA aims to accurately depict the potential ecological risks associated with importing, propagating and growing Brown trout, and to evaluate these risks in determining possible justification through allowance by permitting.

Although this BRBA has been prepared to meet the requirements for risk assessments in terms of the AIS Regulations, promulgated in terms of NEMBA, it illustrates overarching generic information at a national level relevant to South Africa. The intention

¹ Note that at the time of publication revised draft regulations had been circulated for public comment and will be promulgated in due course. This BRBA will require review and update in terms of these revised regulations.

is that this framework be used as a decision support tool, for existing and future entrants into the sector, to which project- and site-specific information must be added when regulatory approval is sought for the import, propagation and grow out of Brown trout.

The main objectives of this BRBA are:

- To determine the primary risks associated with the import, propagation and grow out of Brown trout in South Africa.
- To determine the potential benefits associated with the import, propagation and grow out of Brown trout in South Africa.
- To provide key information related to the characteristics of Brown trout for risk and benefit analysis.
- To show the pathways that facilitates risks.
- To illustrate the risks in terms of probability of occurrences, degree of severity (magnitude), extent (scale or scope), longevity (permanence), confidence of the analysis and the potential for mitigation and monitoring.
- To illustrate areas of uncertainty in the determination of risk (confidence).
- To determine whether the ecological risk profile is acceptable in terms of the environment in which these risks will occur.
- To use the determined risk factors to provide guidance around decision making and mitigation.
- To use the determined risk factors to provide guidance to monitoring, research needs and ongoing risk communication.

3. THE RISK ASSESSMENT PRACTITIONERS

The BRBA was originally prepared by Dr Barry Clark of Anchor Environmental. It has been reviewed, updated and recompiled by Mr. E. Hinrichsen from AquaEco (as commisioned by Ecosense). Both authors meet the criteria for risk assessment facilitators (as per Section 15 of AIS Regulations), in that:

- They have practised as environmental assessment practitioners.
- They are independent.

- They are knowledgeable insofar as the NEMBA, the AIS Regulations and other guidelines and statutory frameworks that have relevance, are concerned.
- They are experienced in biodiversity planning in the aquaculture sector and have conducted a range of biodiversity risk assessments.
- They comply with the requirements of the Natural Scientific Professions Act 27 of 2003 and are registered as Professional Natural Scientists with the South African Council for Natural Scientific Professions (SACNASP).

4. NATURE OF THE USE OF BROWN TROUT

Some debate exists as to the exact year in which Brown trout (*Salmo trutta*) were first introduced into South Africa, with some believing the first fertilised ova arrived in 1884 from Scotland; the fry of which were stocked into the Bushman's and Mooi rivers, in the Drakensberg (Roocroft 2015). This was followed by the import of ova to the Eastern and Western Cape (1887), and by 1893 the first Brown trout were locally spawned in captivity. Following the establishment of several hatcheries in the Western Cape, Eastern Cape, KwaZulu Natal and later Mpumalanga, Brown trout were routinely spawned and stocked into rivers and dams across South Africa for recreational angling; a practice that continues to this day. Brown trout has never been established as table fish, mainly due to its slower growth rate in comparison to Rainbow trout.

Today, only one distinct use and user group can be identified for Brown trout in South Africa:

 A vibrant fraternity exists around the use of Rainbow and to a lesser extent Brown trout as a recreational angling species, to the extent that the identity and character of entire villages in the Eastern Cape, KwaZulu Natal and Mpumalanga have been shaped by trout and trout fishing. This user group depends on the spawning and supply of fish from hatcheries.

As Brown trout are only used for recreational fishing in South Africa, the supply of young fish is closely linked with hatcheries and systems that are used for Rainbow trout farming. Young trout or fingerlings in South Africa originate either from local hatcheries

or from the hatching of imported ova. Ova are typically hatched in small raceway or upwell type systems and moved on to fingerling tanks that range in size, design and materials; all of which rely on a high flow rate of good quality water. Fish of various sizes are sold into the recreational fishing market. While escape from the farming and hatching systems for Brown trout does occur, the biodiversity risk lies predominantly with the stocking of these fish for angling purposes.

5. REASONS FOR FARMING WITH BROWN TROUT

The FAO estimates that by 2030, fish farming will dominate global fish supplies. With aquaculture already providing more than half of the global seafood demand, it is now considered likely that marine harvesting and terrestrial rangeland farming has reached its capacity in many parts of the world. Aquaculture and intensified agriculture remain the only alternative to supplying a growing food need, fuelled by an increasing global population (Alexandratos *et al* for the FAO, 2012).

Although the FAO State of World Fisheries and Aquaculture Report (2016) found that Africa accounted for only 2.32 % of global aquaculture production in 2014, the FAO State of World Fisheries and Aquaculture Report (2014) highlighted that Africa showed the fastest continental growth in average annual aquaculture production (11.7 %) between 2000 and 2012. This growth will increasingly lead to the expansion of aquaculture on the African Continent, and particularly in South Africa.

The historical development of aquaculture in South Africa has been slow, and several initiatives have failed. However, South Africa is participating in this global shift that is driven by demand, market and industry globalisation, and rapidly expanding application of advanced agriculture technologies.

The National Aquaculture Policy Framework for South Africa (2013) was developed in response to a realization that the country is faced with rapidly diminishing marine fish stocks, an increasing demand for seafood and a developing global aquaculture sector that has become a significant agro-economic driver and food production alternative.

The use of Brown trout for recreational fisheries has seen the establishment of feral populations in most of the cooler wasters along the southern escarpment (Western Cape and Eastern Cape), eastern escarpments (Eastern Cape, Kwa-Zulu Natal and Mpumalanga) and a few high lying areas west of the greater Drakensburg of South Africa. However, due to climatic constraints, the current range of these fish is limited, and some populations depend on artificial restocking.

6. LEGAL CONTEXT

The Department of Environmental Affairs (DEA) is the mandated authority over the National Environmental Management: Biodiversity Act 10 of 2004 (NEMBA), which sets out the framework, norms, and standards for the conservation, sustainable use, and equitable benefit-sharing of South Africa's biological resources. The AIS Regulations and the AIS List (Government Notice R 864 of 29 July 2016)² have been promulgated in terms of this Act, providing enabling instruments for the Act.

These statutory frameworks recognise and categorise indigenous and alien species, some of which have the potential to become invasive when introduced into areas where they did not occur historically. A range of human activities that could potentially cause the spread and introduction of these alien species into non-native areas, are referred to as restricted activities.

6.1. CATEGORIZATION OF ALIEN AND INVASIVE SPECIES

Collectively the NEMBA, the AIS Regulations and the AIS Lists, categorise alien and invasive species, and prescribe the approach that should be taken to each category:

An "alien species" is:

² Note that at the time of publication revised draft regulations had been circulated for public comment and will be promulgated in due course. This BRBA will require review and update in terms of these revised regulations.

- a. A species that is not an indigenous species; or
- b. An indigenous species translocated or intended to be translocated to a place outside its natural distribution range in nature, but not an indigenous species that has extended its natural distribution range by natural means of migration or dispersal without human intervention.

To inform this definition, an "*indigenous species*" means a species that occurs, or has historically occurred, naturally in a free state in nature within the borders of the Republic, but excludes a species that has been introduced in the Republic as a result of human activity

An *"invasive species"* is defined as any species whose establishment and spread outside of its natural distribution range:

- a. threaten ecosystems, habitats or other species or have demonstrable potential
- b. may result in economic or environmental harm or harm to human health.

Collectively the NEMBA, the AIS Regulations and the AIS Lists, categorise alien and invasive species, and prescribe the approach that should be taken to each category:

- Exempted Alien Species mean an alien species that is not regulated in terms of this statutory framework as defined in Notice 2 of the AIS List.
- **Prohibited Alien Species** mean an alien species listed by notice by the Minister, in respect of which a permit may not be issued as contemplated in section 67(1) of the Act. These species are contained in Notice 4 of the AIS List, which is referred to as the List of Prohibited Alien Species (with freshwater fish in List 7 of Notice 4).
- Category 1a Listed Invasive Species mean a species listed as such by notice in terms of section 70(1)(a) of the Act, as a species which must be combatted or eradicated. These species are contained in Notice 3 of the AIS List, which is referred to as the National Lists of Invasive Species (with freshwater fish in List 7 of Notice 3).
- Category 1b Listed Invasive Species mean species listed as such by notice in terms of section 70(1)(a) of the Act, as species which must be controlled. These

species are contained in Notice 3 of the AIS List, which is referred to as the National Lists of Invasive Species (with freshwater fish in List 7 of Notice 3).

- Category 2 Listed Invasive Species mean species listed by notice in terms of section 70(1)(a) of the Act, as species which require a permit to carry out a restricted activity within an area specified in the Notice or an area specified in the permit, as the case may be.
- Category 3 Listed Invasive Species mean species listed by notice in terms of section 70(1)(a) of the Act, as species which are subject to exemptions in terms of section 71(3) and prohibitions in terms of section 71A of Act, as specified in the notice.

6.2. STATUTORY CLASSIFICATION OF BROWN TROUT

Further to ongoing discussions between supporters for the unregulated use of Brown trout and the Department of Environmental Affairs, Brown trout has not been included in Notice 3, List 7 (National List of Invasive Fresh-water Fish Species) in the AIS List (Government Notice R 864 of July 2016)³. The only mention of Brown trout in these regulations is a specific exclusion of this species in Notice 4, List 7 (Prohibited Freshwater Fish).

With forthcoming amendments to the lists of species indicated above, it has been proposed that Brown trout be categorized as follows, but this has yet to be promulgated:

- a. Category 2 (compulsory permitting) for freshwater aquaculture facilities.
- b. Category 2 (*compulsory permitting*) in National Parks, Provincial Reserves, Mountain Catchment Areas and Forestry Reserves specified in terms of the Protected Areas Act.
- c. Category 2 (*compulsory permitting*) for release in rivers, wetlands, lakes and estuaries.

³ Note that at the time of publication revised draft regulations had been circulated for public comment and will be promulgated in due course. These revised regulations will change the listing status of Brown trout.

d. Not listed (*exempt*) for discrete catchment systems in which it occurs (including for release in dams), excluding (a), (b) and (c).

Further proposed prohibitions and exemptions that may apply to Brown Trout, include:

- It is proposed that Brown Trout may be exempt for a period of two years from the date upon which regulations are promulgated, provided a person is in possession of a valid Provincial Permit issued in terms of Provincial legislation where required for Brown Trout.
- It is proposed that catch and release of Brown Trout may be exempted in discrete catchment systems in which it occurs.
- It is proposed that the transfer or release of a specimen of Brown Trout from one discrete catchment system in which it occurs, to another discrete catchment system in which it does not occur; or, from within a part of a discrete catchment system where it does occur to another part where it does not occur as a result of a natural or artificial barrier, may be prohibited.

It is proposed that activities currently authorised through an existing permit will be exempted from the requirement of a permit in terms of NEMBA and the AIS Regulations for a period of two years. Moreover, an application for a permit by an existing facility may not necessarily require a full risk assessment. The intention of the proposed regulations will be to prevent Brown Trout from being introduced into discrete catchment systems in which they do not occur, while allowing for recreational use in waters where they already occur.

These proposed regulations point to Brown Trout as being classified in Category 2 as this relates to the general import, propagation and grow out thereof for aquaculture. Therefore, a risk assessment will be required in such circumstances.

It must be noted that most Provinces have specific Provincial Ordinances that govern the movement and keeping of fish species such as Brown Trout. The National Government have confirmed that all provinces should regulate the import, propagation and grow out of Brown Trout in terms of the forthcoming National Regulations, but the repeal of Provincial Ordinances (and compliance therewith) remains a matter under the jurisdiction of each Province.

6.3. LIST OF RESTRICTED ACTIVITIES

While Section 1 in Chapter 1 of the NEMBA defines the restricted activities in relation to alien and invasive species, these activities are expanded upon in Section 6, Chapter 3 of the AIS Regulations. As quoted from the Regulations, these activities include:

From the NEMBA:

- Importing.
- Possessing (including physical control over any specimen).
- Growing, breeding or in any other way propagating or causing a specimen to multiply.
- Conveying, moving or otherwise translocating.
- Selling or otherwise trading in, buying, receiving, giving, donating or accepting as a gift, or in any way acquiring or disposing of any specimen.

From the AIS Regulations:

- Spreading or allowing the spread of any specimen.
- Releasing.
- Transferring or release of a specimen from one discrete catchment in which it occurs, to another discrete catchment in which it does not occur; or, from within a part of a discrete catchment where it does occur to another part where it does not occur as a result of a natural or artificial barrier.
- Discharging of or disposing into any waterway or the ocean, water from an aquarium, tank or other receptacle that has been used to keep a specimen or a listed invasive freshwater species.
- Catch and release of a specimen of an invasive freshwater fish or an invasive freshwater invertebrate species.
- Introducing of a specimen to off-shore islands.

Biodiversity Risk and Benefit Assessment for Brown trout (Salmo trutta) in South Africa

 Releasing of a specimen of an invasive freshwater fish species, or of an invasive freshwater invertebrate species into a discrete catchment system in which it already occurs.

All the restricted activities above could potentially apply to the import, propagation and grow out of Brown Trout in South Africa. However, import will be excluded where fish are obtained locally (i.e. from local producers), while intentional release generally does not apply to the use of Brown Trout for aquaculture (as opposed to its stocking for recreational angling).

<u>Common Name</u> :	Brown Trout
Kingdom:	Animalia
Subkingdom:	Bilateria
Infrakingdom:	Deuterostomia
Phylum:	Chordata
Subphylum:	Vertebrata
Infraphylum:	Gnathostomata
Superclass:	Actinopterygii
Class:	Teleostei
Order:	Salmoniformes
Family:	Salmonidae
Subfamily:	Salmoninae
Genus:	Salmo
Species:	Salmo trutta (Linnaeus, 1758)
Taxonomic Code:	161997 (ITIS 2015)

7. TARGET SPECIES: BROWN TROUT

TAXONOMY

7.1.

Brown Trout (*Salmo trutta*) has no distinct subspecies, but there are three basic morphs (distinct behavioural populations within a species). These are fish that inhabit freshwater rivers (*Salmo trutta morpha fario*), lake populations (*Salmo trutta morpha lacustrine*), and anadromous forms (*Salmo trutta morpha trutta*).

Other Names: Sea Trout, Finnock, Peal, Mort, White Trout, Truite Brune.

Synonyms:	Trutta fluviatilis (Duhamel, 1771)
Cynonyms.	Trutta salmonata (Rutty, 1772)
	Fario trutta (Linnaeus, 1758)
	Salmo trutta trutta (Linnaeus, 1758)
	Trutta trutta (Linnaeus, 1758)
	Salmo fario (Linnaeus, 1758)
	Salmo trutta fario (Linnaeus, 1758)
	Trutta fario (Linnaeus, 1758)
	Salmo lacustris (Linnaeus, 1758)
	Fario lacustris (Linnaeus, 1758)
	Salmo trutta lacustris (Linnaeus, 1758)
	Salmo eriox (Linnaeus, 1758)
	Trutta lacustris (Linnaeus, 1758)
	Trutta marina (Duhamel, 1771)
	Salmo illanca (Wartmann, 1783)
	Trutta salmanata (Strøm, 1784)
	Salmo albus (Bonnaterre, 1788)
	Salmo stroemii (Gmelin, 1789)
	Salmo sylvaticus (Gmelin, 1789)
	Salmo cornubiensis (Walbaum, 1792)
	Salmo fario loensis (Walbaum, 1792)
	Salmo albus (Walbaum, 1792)
	Salmo saxatilis (Schrank, 1798)
	Salmo fario var. forestensis (Bloch & Schneider, 1801)
	Salmo faris var. forestensis (Bloch & Schneider, 1801)
	Salmo cumberland (Lacepède, 1803)

Salmo gadoides (Lacepède, 1803) Salmo phinoc (Shaw, 1804) Salmo cambricus (Donovan, 1806) Salmo taurinus (Walker, 1812) Salmo montana (Walker, 1812) Salmo spurius (Pallas, 1814) Salmo lemanus (Cuvier, 1829) Salmo truttula (Nilsson, 1832) Salmo caecifer (Parnell, 1838) Salmo levenensis (Yarrell, 1839) Salmo orientalis (McClelland, 1842) Salar ausonii (Valenciennes, 1848) Fario argenteus (Valenciennes, 1848) Salar bailloni (Valenciennes, 1848) Salar gaimardi (Valenciennes, 1848) Salar spectabilis (Valenciennes, 1848) Salmo estuarius (Knox, 1855) Salar ausonii var. semipunctata (Heckel & Kner, 1858) Salar ausonii var. parcepunctata (Heckel & Kner, 1858) Salmo fario major (Walecki, 1863) Salmo venernensis (Günther, 1866) Salmo brachypoma (Günther, 1866) Salmo mistops (Günther, 1866) Salmo polyosteus (Günther, 1866) Salmo gallivensis (Günther, 1866) Salmo rappii (Günther, 1866) Salmo orcadensis (Günther, 1866) Salmo islayensis (Thomson, 1873) Salmo oxianus (Kessler, 1874) Salmo trutta oxianus (Kessler, 1874) Trutta variabilis (Lunel, 1874) Trutta marina (Moreau, 1881) Salmo lacustris rhenana (Fatio, 1890) Salmo lacustris septentrionalis (Fatio, 1890)

Salmo lacustris romanovi (Kawraisky, 1896) Salmo trutta aralensis (Berg, 1908) Salmo trutta ezenami (non Berg, 1948) Salmo trutta ciscaucasicus (non Dorofeeva, 1967)

7.2. ORIGINATING ENVIRONMENT

Brown Trout is a cold-water fish that is native to Europe and Western Asia, specifically the Atlantic, North, White and Baltic Sea basins, from Spain to Chosha Bay (Russia) (Picker and Griffiths 2011; McIntosh *et al.* 2012). Brown Trout are found in Iceland and the northernmost rivers of Great Britain and Scandinavia, while native to the Lake Geneva basin, as well as the upper Danube and Volga drainages.

Brown Trout are primarily freshwater fish that can be found in cool streams and rivers in mountainous regions (McIntosh *et al.* 2012, Picker & Griffiths 2011). However, some populations are migratory, spending most of their life in seawater and returning to freshwater only to spawn (Froese & Pauly 2017). This anadromous behaviour is not found in South Africa.

Brown Trout has been widely introduced around the world and is generally classified as a species of *'Least Concern'* on the IUCN Red List. However, some anadromous and lacustrine populations in its native range are in decline (Freyhoff 2011). The Aral Sea and Amu Darya Brown Trout are recognised as Critically Endangered (Birstein 2000).

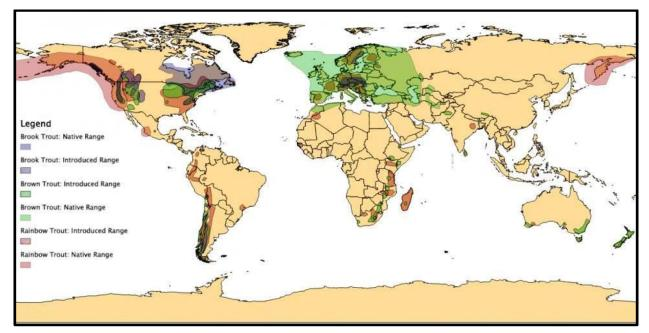


Figure 1:Global map showing the natural and introduced range for Rainbow Trout (Oncorhynchus
mykiss), Brown Trout (Salmo trutta) and Brook Trout (Salvelinus fontinalis)
(Map from the work of Del Vecchio, 2013).

7.3. KEY PHYSIOLOGICAL CHARACTERISTICS

Brown Trout has a fusiform body shape (FAO 2018) that can become more laterally depressed as the body increases in size (Rochard & Elie 1994). The body is covered in small scales and the colour varies according to size, habitat and sexual condition. These fish are generally silver (marine living fish) to olive-brown and yellow (mainly for freshwater living fish), with a white or yellow belly, and large red or dark spots that cover the flanks and back (Picker & Griffiths 2011). Other physiological characteristics (FAO 2018) include:

- The mouth is terminal and the lateral line uninterrupted.
- The gill arch has 16 26 gill rakers.
- The dorsal fin has 3 4 spines and 10 15 soft rays.
- The anal fin has 3 4 spines 9 14 soft rays.
- The caudal fin has 18 19 soft rays and is shallowly forked.
- The Brown Trout has a small adipose fin between the dorsal and caudal fin.

Sea run Brown Trout can attain a maximum length of 140 cm and weight up to 50 kg, with a reported age of up to 38 years (Muus & Dahlström 1967, Froese & Pauly 2011). In South Africa, the largest Brown Trout on record is 5.5 kg (Picker & Griffiths 2011).



Figure 2: Brown Trout (Salmo trutta).

7.4. **REPRODUCTION**

The age at which Brown Trout reaches sexual maturity can vary but is usually attained at one to three years for males and two to four years for females (Vandeputte 2008). When progressing to sexual maturity the coloration of the fish intensifies, with males becoming especially deep in colour. Brown Trout living in the marine environment will migrate into freshwater streams and rivers for spawning, while trout in lakes and dams will generally move into suitable river and stream habitats (Freyhof 2011).

In the wild, Brown Trout spawn once a year, usually in autumn or early winter in South Africa (Skelton 2001). The female prepares for spawning by excavating a shallow depression (known as a redd) in gravel laden substrates of rivers and streams. When she releases her eggs, the male will simultaneous release milt to effect external fertilisation, before the eggs come to rest in the gravel bed (McDowall 1990). Although varying numbers are reported, female Brown Trout can produce 1 600 to 1 900 eggs per kg of body weight (Alp *et al* 2010). The size of the female is correlated with egg size, which can vary from 50 to 80 mg (FAO 2018). Once spawning is complete, the eggs are left unguarded (Freyhoff 2011) until they hatch in approximately 3 weeks (Skelton 2001) or 380 degree days (FAO 2018). When hatched the fry measure 12 mm and carry a yolk

sac that is absorbed in 220 degree days (FAO 2018), before the fry are free swimming. Fry can become territorial from a young age (Freyhof 2011).

7.5. DIETARY ASPECTS

Initial feeding typically consists of drifting and benthic invertebrates (Freyhof 2011). Young trout feed predominantly on aquatic and terrestrial insects, while adult fish are opportunistic feeders predating on a wide range of invertebrates (including terrestrial and aquatic insects, molluscs and crustaceans), other fish and frogs (Cadwallader & Backhouse 1983, Rochard & Elie 1994, Skelton 2001).

7.6. ENVIRONMENTAL TOLERANCES

Brown Trout can inhabit both lentic and lotic environments, although specific spawning conditions (well oxygenated flowing water and gravel beds) are required to maintain self-sustaining populations. Due to their specific temperature requirements, they only occur in environments with cool and well-oxygenated waters. Brown Trout can survive water temperatures as low as 1°C (FAO 2018), but their optimal temperature range has been reported as being from 9 - 16°C (Piper 1982) and from 13.1 - 13.9°C under laboratory conditions (Elliot 2000). Their incipient lethal maximum temperature (not survivable for more than a week) is reported as being 24.7°C, but the Environmental Protection Agency (US) uses a temperature of 24°C as the acute upper thermal tolerance level. They can breach these biological constraints by seeking out thermal refugia such as deep pools within a warming river (Elliot 2000).

Seasonal water temperatures of less than 16°C is required for spawning (Skelton 2001), and optimal temperature for the hatching of eggs is in the region of 8°C (FAO 2018).

Due to their anadromous nature, Brown Trout can survive in a range of salinities (from 0 to 35%, Molony 2001). Oxygen is one of the most crucial requirements, especially from spawning until the eggs hatch (Rubin 1998). Low levels of dissolved oxygen,

extreme pH and a range of other water quality parameters may limit the survival of Brown Trout (Molony 2001).

Environmental factors can affect development, causing physical differences between individuals in different environments. Worsening of environmental conditions and increased levels of stress can result in opportunistic pathogens causing disease (Alborali 2006).

7.7. NATURAL ENEMIES, PREDATORS AND COMPETITORS

As is the case with many fish species, the life history strategy of Brown Trout is based on high fecundity to compensate for significant losses to predation. Although these fish actively avoid predation, they are preyed upon by other fish, birds, reptiles (e.g. monitor lizards), aquatic mammals (e.g. otters) and crustaceans (e.g. crabs).

7.8. POTENTIAL TO HYBRIDISE

Brown Trout can hybridise with congeneric species such as Atlantic salmon (*Salmo salar*) (Johnson *et al* 1986, Chelenkova *et al* 2011, McGowan 2011, US Geological Survey 2018). Moreover, non-congeneric hybridisation with Brook Trout (*Salvelinus fontinalis*) has been reported through artificial spawning (known as Tiger Trout). Brown Trout are however not able to hybridise with any local (indigenous) species in South Africa. The genus *Salmo* is not found naturally in Southern African waters (Smith and Heemstra 2003), and thus there are no indigenous *Salmo* species in the environment that could provide the basis for reproductively compatible populations.

7.9. PERSISTENCE AND INVASIVENESS

Although native to Europe, Brown Trout have been introduced into more than 40 countries for aquaculture and recreational fishing (NIWA, 2001). Although not as widely distributed as Rainbow Trout, Brown Trout is nonetheless considered invasive. Climatic limitations, the lack of suitable rivers for spawning, virtually no table fish farming and less frequent stocking for recreational angling (compared to Rainbow Trout) has resulted in a

limited distribution in South Africa, albeit that these fish are recognised amongst the world's 100 worst invasive alien species by the International Union for the Conservation of Nature (IUCN, 2000).

Where water temperatures remain moderate (i.e. below 24°C) and water quality is good, Brown Trout is a persistent survivor in a range of aquatic environments (see also Lockwood *et al* 2007, Elliot 2000). The establishment of self-sustaining populations however depends on seasonal decreases in water temperature to 16°C to allow for spawning, as well as the presence of suitable gravel beds onto which the eggs can be deposited.

In South Africa, Brown Trout is selectively spawned from wild and farmed stock or hatched from imported ova on the eastern escarpment from Mpumalanga, through the Drakensburg foothills in Kwa-Zulu Natal, the Eastern Cape and in the Western Cape. In areas that offer suitable habitat (primarily linked to water temperature), these fish have become naturalised and persist as self-sustaining populations. Brown Trout are competitively successful due to their rapid growth, large size, predatory nature and high fecundity, albeit that their range in South Africa is significantly smaller than that for Rainbow Trout.

Globalisation has contributed to the spread of many angling and aquaculture species, with introduced species being marketed worldwide, and modern transport options allowing for the relocation of species across physical barriers (Cambray, 2003). The dispersal mechanisms for Brown Trout are predominately through human actions in that fish are moved for aquaculture, angling and for other reasons attributed to human need and desire. Several countries have reported adverse ecological impacts after the introduction of Brown Trout; especially insofar as the impact on indigenous fish species through predation, competition, hybridisation and the introduction of disease is concerned.

7.10. HISTORY OF TRANSLOCATION AND CULTIVATION

It is reported that Brown Trout is probably one of the first fish species on which artificial reproduction methods were practised around 1939 in Germany. The first Brown Trout hatchery was established in 1841 in the United Kingdom. Artificial spawning techniques were refined in the 1850's, followed by widespread farming and introduction (FAO 2012 – 2018).

By 1864 the first Brown Trout were introduced into Australia, following a 4-month sea voyage. By the late 1960's a self-sustaining population in the Plenty River served as a stocking source for Australia and New Zealand (Haecox 1974). The first Brown Trout were introduced into the Indian Himalayas by 1868, into Canada and the United States by 1883 (Behnke & Williams 2007) and into the cooler regions of South America (specifically Argentina) by 1904 (Haecox 1974).

In Africa, the first Brown Trout were introduced from Scotland to the KwaZulu Natal Midlands in 1890, the Western Cape in 1892 and elsewhere in Africa (specifically Kenya) by 1909 (Pike 1980). The Mooi, Bushman's and Umgeni Rivers in KwaZulu Natal were initially stocked, before hatcheries were established at Jonkershoek (Western Cape) and at Pirie (Eastern Cape). Later, locally bred Brown Trout were being used to stock South African rivers (Skelton 2001) and for redirtcibution into other African countries (Weyl 2018)

Today, Brown Trout can be found in several mountain rivers, although not as common as Rainbow Trout (Picker & Griffiths 2011). The intentional establishment of Brown Trout in South Africa has not always been successful. For example, in the Berg River, despite repeated stocking there have been no reported catches since 1986 and no specimens were found by Clark & Ratcliffe in 2007.

The production of Brown Trout has always been focussed at restocking of native and foreign waters, while domestication as a table fish has been limited (Vandeputte 2008). In the late 1980's Brown Trout were proposed as an alternative to Atlantic Salmon (*Salmo salar*) for sea-cage farming, but production has remained limited to niche

markets (FAO 2012 – 2018). The production systems used for Brown Trout production includes:

- Tanks and ponds of various materials;
- Raceways usually concrete;
- Cage culture systems in existing waterbodies; and
- High density recirculatory systems.

The main limiting factors to the establishment of a viable Brown Trout farm is water temperature (coupled to climate and temperature control systems), and an adequate volume of water to ensure that the high demands for dissolved oxygen are met.

Globalisation has contributed to the spread of many recreational angling species, with introduced species being marketed worldwide, and modern transport allowing the relocation of these species across physical barriers (Welcomme 1988, Cambray 2003a). Although invasive, the survival and invasive potential is a complex interplay between the characteristics of the species and the environment. In many South African environments into which Brown Trout have been introduced they are not invasive given the marginal conditions that do not support survival and a self-sustaining population.

Although spread globally for recreational angling, the production of Brown Trout as a table fish is limited. Production of these fish (commonly referred to a *Sea Trout* in reported production statistics) now totals 4 189 tonnes annually (FAO, 2016). The trade in Brown Trout is now valued at U\$ 29.3 million per annum (FAO, 2016). In South Africa the production is not recorded as the fish are exclusively produced for a small recreational angling fraternity only.

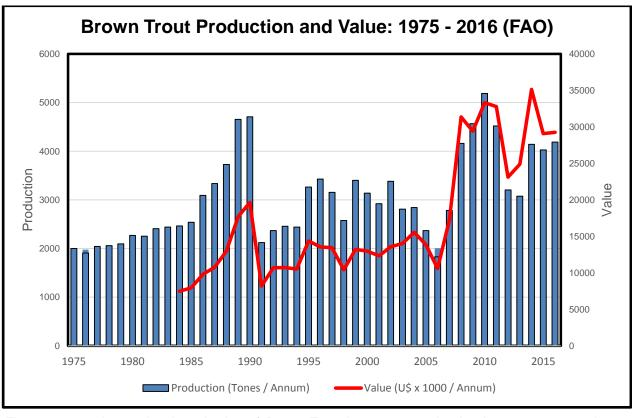


Figure 3: International production of Brown Trout in tonnage and value between 1975 and 2016 (FAO - Fisheries and Aquaculture Information and Statistics Service).

Brown Trout was first introduced into South Africa as fertilised ova in 1890 (Pike 1980), after which they were domesticated and spawned in captivity. Following the establishment of several hatcheries in the Western Cape, Eastern Cape, KwaZulu Natal and later Mpumalanga, Brown Trout were routinely spawned and stocked into rivers and dams throughout South Africa. This practice was facilitated by anglers as well as organs of state, allowing the spread of these fish to otherwise inaccessible areas (Clark & Ratcliffe 2007).

Conservation departments played a key role in the widespread introduction of these fish, through the establishment of hatcheries and stocking programmes, which then created a demand with farmers and the angling community (Cambray & Pister 2002).

Currently, there are numerous self-sustaining populations of Brown Trout in the cooler high-altitude rivers throughout South Africa, while seasonal populations are sustained for recreational purposes by re-stocking from hatcheries (Jubb 1967, Skelton 2001,

Kleynhans *et al* 2007, Picker & Griffiths 2011). In addition to this, fish occasionally escape from fish farms.

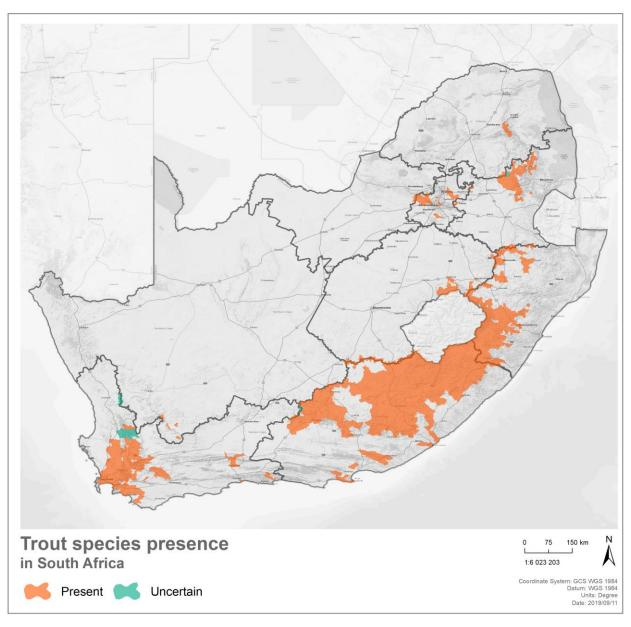


Figure 4: Collective distribution of Rainbow Trout (Oncorhynchus mykiss) and Brown Trout (Salmo trutta) in South Africa from a stakeholder assessment by the South African National Biodiversity Institute (SANBI).

7.11. ABILITY TO CREATE ECOSYSTEM CHANGE

Brown Trout have the ability to create ecosystem change through predation on other aquatic organisms. Predation on aquatic fauna such as fish, fish eggs, amphibians and a range of aquatic invertebrates could cause a loss in biodiversity.

In the South African context, the ability to create ecosystem change is directly dependent on the presence of organisms that can be predated upon by Brown Trout, as no ecosystem change is possible through hybridisation or other direct physical (abiotic) changes to the environment. In certain high lying streams that provide suitable habitat for year-round survival and spawning, Brown Trout have caused local extinction of certain indigenous fish species. Although this can cause several ecological shifts, complete ecosystem dysfunction is not possible and has not been recorded.

7.12. PROBABILITY OF NATURALISATION

In South Africa, Brown Trout has established self-sustaining populations in many areas where sufficiently cool water is present year-round. Although some of these populations depend on periodic or seasonal restocking, certain groups have become naturalised. Given the long history of this species in the country and the considerable effort that has been invested in facilitating spread around the country, there are few areas where self-sustaining populations could become established, where they do not already exist. This is consistent with the current distribution range shown in Section 7.10.

Through the action of humans (fish farmers and anglers), these fish have an effective means of dispersal, consistent with international findings related to the facilitated spread of alien species (Courtenay et al 1992).

It can be concluded that Brown Trout has a high probability of naturalisation only in areas where year-round temperature suits the species, where water quality meets their needs and where rivers and streams provide suitable gravel beds and flow to allow for spawning. In areas where one of these elements is absent, survival is seasonal or short-lived at best.

7.13. POSSIBLE IMPACTS ON BIODIVERSITY

As there was no biological baseline survey done in South Africa in the 19th century prior to the introduction of Brown Trout in South Africa, it is challenging to accurately predict their impact (Bartley & Casal 1998). The possible impacts of Brown Trout on biodiversity depend on the habitat type and presence of prey species. Much of that which is known around the impacts of Brown trout in South Africa, has been gained from inferred similarities to the impacts of Rainbow trout. Nevertheless, more research is required, even for Rainbow trout, as knowledge gaps constrain effective management (Ellender et al, 2014a).

These potential impacts of Brown Trout, which can range from negligible to extensive, may include:

- Brown Trout can impact severely on populations of prey species, including fish, amphibians, freshwater crustaceans like crabs and aquatic invertebrates. In many countries introduced Brown Trout have been reported to have negative effects on native fish, amphibians and invertebrates (McDowall 1990, Fuller, 2000 and indicated in the IUCN Red List of Threatened Species).
- Brown Trout can be highly fecund but are highly selective in terms of spawning habitat and conditions. Under ideal conditions this can add to the potential for these fish to establishing naturalised populations that can lead to the local extinction of certain prey species.
- Brown Trout can prey on eggs and larvae of other fish species, leading to a potential decline in native biodiversity and species diversity.
- The introduction of Brown Trout could cause secondary impacts to biodiversity by changing the abundance of species on which other piscivores and aquatic insectivores depend. This has been reported for Rainbow trout (Rivers-Moore et al, 2013).
- The potential impacts of Brown Trout on invertebrate species are not well documented. These impacts have been reported for Rainbow trout but are difficult to quantify accurately in a dynamic environment in which many factors affect invertebrate assemblages (Shelton et al, 2016a).

Internationally, Brown Trout have been implicated in reducing native fish populations through predation, displacement, and food competition (Taylor *et al.* 1984). Brown Trout are reported as being a threat to a range of South African fish species in the Red Data Book (Skelton 1987, Cambray 2003), albeit less so than Rainbow Trout. The species affected belong mainly to the genus *Barbus* and *Pseudobarbus* (minnows). The presence of Brown Trout has been implicated in the decline of the Natal Ghost Frog (*Hadromophryne* natalensis), in the uKhahlamba Drakensberg Park World Heritage Site (Karssing 2010).

In a risk assessment, consideration must be given to the potential general impacts on biodiversity, through related ecological consequences and extended tropic disturbances that may occur.

7.14. POSSIBLE IMPACTS ON OTHER NATURAL RESOURCES

The potential impacts of Brown Trout have been illustrated in the preceding sections and have been shown to be directly linked to their predatory behaviour towards other species, which impacts the prey population and may cause competition with other predatory fish and aquatic animals that rely on the same food resources. The potential impact on other natural resources is largely limited given that Brown Trout do not feed on other aquatic resources such as macrophytes and do not cause physical and structural damage to the environment through their habits.

7.15. BROWN TROUT AS A VECTOR OF OTHER ALIEN SPECIES

The uncontrolled movement of Brown Trout from one area to another may result in the introduction of other species, if care is not taken with regards to ensuring that other species, or small fish that have few distinguishing characteristics, are excluded. This is unlikely to happen under controlled hatchery conditions where young fish of a specific species are spawned and reared.

8. THE RECEIVING ENVIRONMENT

As a national framework document, this risk assessment cannot report on the receiving environment for specific areas, and on specific Brown Trout projects or restricted activities. Nationally, much of South Africa is seasonally within the water temperature range in which Brown Trout may survive, meaning that this species has the potential to survive in many South African waterways during winter, but will perish across much of this seasonal range in summer. Persistence through the summer months is restricted to cooler areas that remain below 24°C.

8.1. CLIMATE AND HABITAT MATCH

In South Africa, several habitat types are potentially suited to the naturalisation of Brown Trout. As water temperature is a primary determinant for the survival and reproduction of Brown Trout, correlations with ambient temperatures across the 31 terrestrial ecoregions of South Africa (Kleynhans et al. 2005) was used to determine potential areas that could be suitable to naturalisation (by comparison with known tolerance ranges of the species). It was found that Brown Trout could theoretically survive in 11 ecoregions across South Africa, but that establishment in some of these would only be possible seasonally (i.e. in winter). With reference to the map that follows, these ecoregions are:

- Eastern Bankenveld (region 9)
- Northern Escarpment Mountains (region 10)
- Eastern Escarpment Mountains (region 15)
- South Eastern Uplands (region 16)
- Drought Corridor (region 18)
- Southern Folded Mountains (region 19)
- South Eastern Coastal belt (region 20)
- Great Karoo (region 21)
- Southern Coastal belt (region 22)
- Western Folded Mountains (region 23)
- South Western Coastal Belt (region 24)

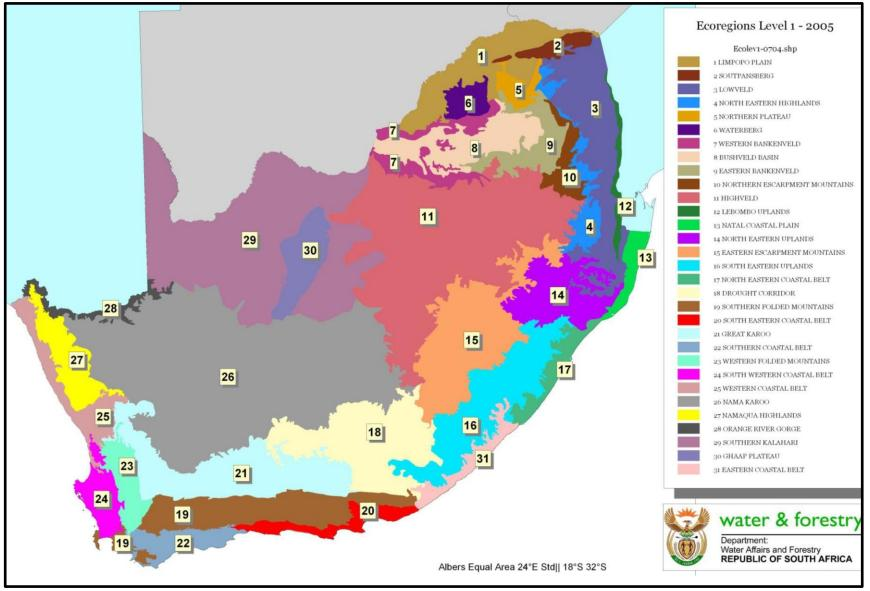


Figure 5: Ecoregions of South Africa.

The results above reflect a coarse analysis of areas within which these fish may survive, to which more accuracy can be added through the reported distribution in the map in Section 7.10. The probability of establishment however ranges from high in the elevated regions of the interior escapement [such as the Northern Escarpment Mountains (region 10), the Eastern Escarpment Mountains (region 15) and the South Eastern Uplands (region 16)] to low in the climatically marginal areas [such as the South Eastern Coastal belt (region 20) and the South Western Coastal Belt (region 24)]. Across these large stretches of the landscape that makes out each ecoregion, the potential for establishment is not evenly distributed; to the extent that large areas within marginal zones will not be suitable for the survival of self-sustaining populations of Brown trout (see also Fitzpatrick *et al* 2009).

In this BRBA is it important to recognise that future Brown trout farms may increasingly be based on systems in which water temperature can be regulated. This means that Brown trout farming may be practised in areas outside of the environmental range in which these fish would be able to survive in open waterbodies, provided this type of farming proves economically viable. Conversely, it is likely that climate change will reduce the distribution and range of Brown trout in South Africa, while also impacting on indigenous species (Shelton et al, 2017).

8.2. TOOLS TO IDENTIFY SENSITIVE AREAS

Many national and provincial conservation plans, biodiversity frameworks and mapped sensitive areas can be used to determine sensitive area in which Brown trout may pose a biodiversity impact. These include, but are not limited to:

- The National Freshwater Ecosystem Priority Areas (NFEPA) and its implementation manual (Driver et al 2011), which geographically identifies sensitive freshwater environments, including environments in which certain fish species are identified as sensitive.
- A range of geographic mapping tools published by the South African National Biodiversity Institute (SANBI), through which proclaimed conservation areas,

critical biodiversity areas and other sensitive habitats can be identified (see also Swartz 2012).

 Apart from general information that can be accessed from the National Department of Environmental Affairs (DEA), local and provision conservation authorities, and mandated provincial biodiversity authorities can provide local information of relevance (see also Kleynhans 1999, 2005 and 2007).

9. THEORY BEHIND ECOLOGICAL RISK ASSESSMENT

Ecological Risk Assessment provides an effective tool for assessing environmental effects or actions, and aids in resource based and environmental decision making. The risk assessment approach is widely recognized and much of this document is based on internationally researched risk assessment principles (Anderson *et al* 2004, Covello *et al* 1993, EPA 1998, Landis 2004.). To this end, the process is well suited to the establishment of the BRBA framework for the import, propagation and grow out of Brown Trout, in that it provides a platform from which decisions can be made and from which risks can be identified for management and monitoring.

The European Union (2000) defines risk as the probability and severity of an adverse effect or event occurring to man or the environment from a risk source. The assessment methods for such risks are widely used in many environments and for many diverse purposes. Through determining the interplay between uncertainty and variability, a risk assessment evaluates the likelihood that adverse ecological effects may occur as a result of one or more stressors. This likelihood of occurrence can be further defined in terms of temporal structure (longevity or permanence), severity, scope (scale), uncertainty and the respective potential for mitigation and monitoring.

McVicar (2004) describes risk analysis as "a structured approach used to identify and evaluate the likelihood and degree of risk associated with a known hazard". This is done with due cognizance of information or outcome uncertainties, so that it is generally accepted that higher levels of uncertainty correspond to higher levels of risk. It is, however, important to realize that uncertainty and probability are different elements in

risk assessment, and that these in themselves stand distinguished from factors such as extent (scope and scale), significance (severity) and permanence.

The risk analysis process is built around the concept that some aspects of the activity under consideration can lead to the release of a hazard, which in turn could lead to a change in the environment. In the case of importing, growing out and propagating Brown trout, an example would be the escape and survival of an alien species (the hazard) into the environment, potentially leading to impacts on indigenous biodiversity (the result or endpoint).

9.1. THE PRECAUTIONARY AND OTHER PRINCIPLES

The precautionary principle has emerged as a fundamental driver in risk assessment and has become a popular approach to deal with uncertainty in decision making (EU Commission 2000). The United Nations 1992 Conference on Environment and Development referred to the precautionary principle as an approach in which "*the lack of full scientific certainty shall not be used as a reason for postponing cost-effective measures to prevent environmental degradation*".

The precautionary principle was re-stated and internationally agreed in Principle 15 of the Rio Declaration of the UN Conference on Environment and Development (UNCED):

"In order to protect the environment, the precautionary approach shall be widely applied by States according to their capabilities. Where there are threats of serious or irreversible damage, lack of full scientific certainty shall not be used as a reason for postponing cost-effective measures to prevent environmental degradation".

The precautionary principle is often wrongly used as a "*trump card*" to legitimize arguments against development and environmental change. The precautionary principleis, however, a principle that removes the need for concrete scientific proof of cause and effect, and rather shifts the emphasis to responsible precaution based on logical analysis of risk and implementation of cost-effective mitigation measures.

The wide application of risk assessment also incorporates other principles, the most important of which are:

- Optimal management of risk can only occur where there is an open, transparent and inclusive process that integrates effective risk communication with hazard identification, risk assessment and risk management.
- Risk assessment is most valuable if considered together with social and economic impacts (positive and negative).
- The nature of a risk depends largely on the acceptable endpoint (acceptable level of change), which can be highly subjective.
- For risk management to be effective, acceptable endpoints should be measurable.
- Zero tolerance to environmental change is not practical in risk management.
- Specific risks should not be seen in isolation to risks associated with other activities in a common environment (risk proportionality).
- Risk assessment depends on effective and understandable communication of risk.
- Risk assessment must be consistent in the manner in which risks are determined and scaled.
- A risk does not exist if a causal pathway between the hazard and the endpoint is absent. The level of risk is however influenced by the nature of such a pathway.
- Risk assessment should lead to monitoring to improve understanding of the mechanisms leading to environmental change and the level of risk (increased or decreased).
- Risks should be identified along with the environmental change they may cause.
- Uncertainty is not a failing of risk assessment, but a characteristic which should be used in risk management.
- Cost benefit analysis should be used in risk management to logically determine the practicality, need and nature of risk mitigation measures.

9.2. METHODOLOGY IN THE RISK ASSESSMENT

In aquaculture, several risk assessment methodologies are used, each of which depicts different levels of complexity and subjectivity (Burgman 2005, Nash *et al* 2005, Kapuscinski *et al* 2007; Vose 2008, MacLeod *et al* 2008, FAO 2015). However, the interplay between likelihood and consequence to determine acceptability and management need, remains at the core of most methods.

Many risk assessment methods suffer from bias and these shortcomings must be managed (Burgman 2001). Hayes *et al.* (2007) outline several ways to help maintain the scientific credibility of risk assessment (FAO 2015).

Risk assessment is primarily made up of three phases, consisting of problem formulation, problem analysis and risk characterization. The problem analysis phase can be further sub-divided into two distinct sections: characterization of exposure and characterization of effect.

Risk analysis provides an objective, repeatable, and documented assessment of risks posed by a particular course of actions or hazards. This BRBA framework depicts two methods to assess risk:

- 1. A step-by-step process expanded and modified from the aquaculture risk assessment work by Fletcher *et al.* (different authors in 2003, 2005 and 2015), in which an inventory of potential risks is characterized and scored for probability, severity, scope, permanence, confidence, monitoring and mitigation; and
- 2. The European Non-Native Species Risk Analysis Scheme (ENSARS) (Copp *et al.*, 2008) developed by CEFAS (UK Centre for Environment, Fisheries & Aquaculture Science). ENSARS provides a structured framework (Crown Copyright 2007-2008) for evaluating the risks of escape and introduction to, and establishment in open waters, of any non-native aquatic organism. For each species, 49 questions are answered, providing a confidence level and justification (with source listed) for each answer. Guidance was taken from the F-ISK toolkit in the compilation of this framework as it was found to be a useful risk assessment

tool to evaluate invasion risk posed by aquaculture species (Marr et al, 2017). The questions and results of the assessment on Rainbow trout are found in Appendix 1.

The following steps constitute the method that has been expanded and modified from the work by Fletcher *et al.* (different authors in 2003, 2005 and 2015):

- Identification of risks and determination of endpoints (consequences). This is also referred to as problem formulation in risk assessment and determines what is at risk.
- Determination of the endpoints and the acceptability in endpoint levels (the level of acceptable change if a risk or stressor were to occur).
- Modelling of the risk pathway from hazard to endpoint (also called logical modeling).
- Assessing the risk by means of any information resources and experience. This
 can be divided into two distinct sections: the exposure assessment (nature of the
 risk / stressor) and effects assessment (nature of the endpoint or effect on the
 environment).
- Determination whether the risk has the potential to increase the probability of the endpoint occurring. If there is no such potential, such a risk can be eliminated from analysis.
- Describing the probability, intensity (severity) and scale (scope) of the risk to the environment (also called risk characterization).
- Determining the level of uncertainty (confidence) in risk characterization.
- Tabulating the findings according to intensity (severity or degree) of change, the geographical extent of the change (scope), and the duration or permanence of the change.
- Approximating the probability and the uncertainty.
- Addressing areas of weakness where the collated information appears incomplete or inadequate.
- Assessing the acceptability of the proposed activity through reference to the tabled analysis.

- Assessing the opportunity for risk mitigation and monitoring, and the need for additional research to reduce uncertainty.
- Effectively communicating risk in an on-going manner to all relevant stakeholders.

9.3. THE RISK PATHWAY

Before any risk can be characterised, the link between the hazard and the endpoint must be established. For any specific ecological risk to come to fruition and create an impact, a risk pathway is required. For example, in the case of Brown Trout, the ecological risk or hazard that these fish could pose to the environment through predation on other species (example of an endpoint or impact) is directly linked to the pathway of escape from the facilities in which it is used or kept, into the surrounding water resources. The ecological endpoint is therefore facilitated and dependent on the physical pathway of escape. For this reason, each identified risk must be evaluated from its potential occurrence (the hazard), through the pathway and the resultant effects (the endpoint) thereof, as well as the mitigation measures that can be implemented to reduce the risk from occurring or minimising any negative effects.

In aquaculture of Brown Trout, only two pathways exist through which a risk can influence or impact on an endpoint. These are the pathway of escape of the fish and the pathway that facilitates the introduction or spread of a potential disease. It is therefore logical that the potential manifestation of species related ecological impacts or endpoints of the identified risks are eliminated if the potential for escape is eliminated (apart from disease).

Some confusion is caused by the fact that both the pathway (escape in the case of aquaculture with Brown Trout) and the endpoint can be characterised and scored for probability, severity, scope, permanence, confidence, monitoring and mitigation. It is important that characterization of the pathway be determined and presented separately, with due regard that a zero risk in occurrence of a pathway will render the risk of an endpoint invalid. However, a low risk in the pathway does not necessarily correlate with a low risk in the endpoint.

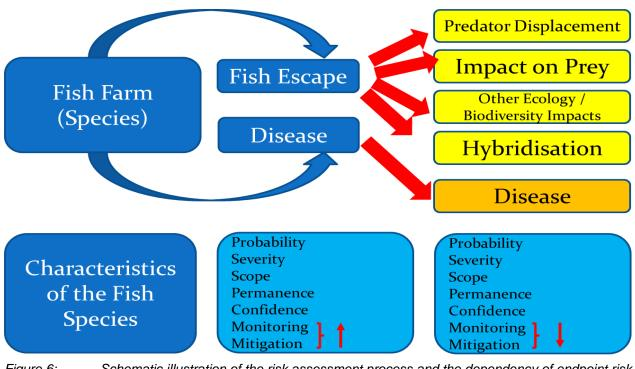


Figure 6: Schematic illustration of the risk assessment process and the dependency of endpoint risk on the pathway.

9.4. SCALES AND CATEGORISATION OF RISK

Several scaling methods are used to determine risk and the factors that contribute to risk. These scales are largely subjective but depend on professional judgement where technical experts determine a suitable scaling, bootstrapping where previous or historical examples are used, and formal analyses where theory-based procedures for modeling are used to set scales. For this risk assessment, the following scaling or categorization has been determined by using a combination of professional judgement and referencing to several international methodologies.

Scale	Explanation and Comments
High	The risk is very likely to occur.
Moderate	The risk is quite likely to be expressed.
Low	In most cases, the risk will not be expressed.
Extremely Low	The risk is likely to be expressed only rarely.
Negligible	The probability of the risk being expressed is so small that it can be ignored in

Table 1: Categories of risk probability: Probability of a risk or stressor occurring.

practical terms.

Table 2: Categories of risk severity: Severity of the effects of the stressor on the endpoint.

Scale	Explanation and Comments				
Catastrophic	Irreversible change to ecosystem performance or the extinction of a species or rare				
	habitat.				
High	High mortality or depletion of an affected species, or significant changes in the				
	function of an ecosystem, to the extent that changes would not be amenable to				
	mitigation.				
Moderate	Changes in ecosystem performance or species performance at a subpopulation level,				
	but they would not be expected to affect whole ecosystems and changes would be				
	reversible and responsive to high levels of mitigation.				
Low	Changes are expected to have a negligible effect at the regional or ecosystem level				
	and changes would be amenable to some mitigation.				
Negligible	Effects would leave all ecosystem functions in tacked without the need for mitigation.				

Table 3:Categories of risk scope or scale: Scope or scale of the effects of the stressor on the
endpoint (i.e. geographic extent).

Scale	Explanation and Comments
Extensive	Effects are far reaching over multiple ecosystems (or biomes) incorporating various
	habitat types.
Regional	The effects are manifested over a measurable distance, usually limited to one or two
	ecosystems.
Local	The effects are limited to a distance covering a portion of an ecosystem, such as a
	single water body or coastal bay.
Project	The effects are limited to the boundaries of the project or within a distance that can be
Based	influenced directly by remediation, without affecting other users of a common resource.
Negligible	Effects are so limited in scale that the scope is insignificant.

Table 4:Categories of permanence or longevity: Permanence or longevity of the effects of the
stressor on the endpoint.

Scale	Explanation and Comments
Permanent	Change to the endpoint caused by the stressor will last for more than one century, regardless of the mitigation measures.
Long lasting	Change to the endpoint caused by the stressor will outlast the expected lifespan of the activity or project.
Moderate	Effects can be measured in years, but it is within the expected lifespan of the activity or project and where effects are measured on organisms, it is usually within the organism's expected lifespan.

Temporary	Effects are usually inside of one year in duration.	
Short term	Effects can usually be measured in days.	
Periodic	Effects occur more than once within the temporary or short-term classification of	
	permanence.	

Table 5:Categories of uncertainty (or certainty and confidence): Uncertainty in the analysis of
risks, stressors and endpoints and the interrelationships between these.

Scale	Explanation and Comments
Doubtful	When confidence in the analysis is so low that the outcome can be near random.
Low	When confidence in the analysis is such that an alternative outcome will occur regularly,
	but that such an alternative in probability, severity, scope and permanence will regularly
	constitute a change by more than one position in the respective scales.
Moderate	When confidence in the analysis is such that an alternative outcome will occur regularly,
	but that such an alternative in probability, severity, scope and permanence will rarely
	constitute a change by more than one position in the respective scales.
High	When variability in an analysis is accurately predictable and an alternative outcome
	occurs only occasionally.
Very High	When confidence in the analysis is at a level at which an alternative outcome is virtually
	impossible and occurs rarely.

Table 6:Categories of monitoring: Monitoring of the effects of the stressor on the endpoint within
reasonable time and cost.

Scale	Explanation and Comments
Zero	Where no monitoring is possible.
Low	Where limited indicators can be collected and reported about either severity, scope or
	the temporal nature of the effect or impact of a stressor, and where inferred changes in
	ecosystem functionally, habitat and species loss is mostly used.
Moderate	Where only certain indicators can be collected and reported about the severity, scope
	and temporal nature of the effect or impact of a stressor, and where inferred changes in
	ecosystem functionally, habitat and species loss is used.
High	Where sufficient information (key indicators) can be collected and reported about the
	severity, scope and temporal nature of the effect or impact of a stressor, to identify
	major changes in ecosystem functionally, habitat and species loss.
Very High	Where the full severity, scope and temporal nature of the effect or impact of a stressor
	may be monitored with confidence and reported within the resources of a project.

Table 7:Categories of mitigation: Mitigation of the effects of the stressor on the endpoint within
reasonable time and cost.

Scale	Explanation and Comments
Irreversible	When no degree of mitigation can prevent the alteration of ecosystem functionally,
	habitat or species loss.
Low	When the effects of a stressor or risk can be mitigated, but where such mitigation
	requires additional resources and where the outcome of mitigation is doubtful, and
	where some ecosystem functionally, habitat or species loss may occur.
Moderate	When the effects of a stressor or risk can be mitigated, but where such mitigation
	requires additional resources and where the outcome of mitigation may lead to altered
	ecosystem functionally but not ecosystem, habitat or species loss.
High	When the effects of a stressor or risk can be mitigated within the resources of a project
	and when the outcome of mitigation can return the environment to a condition in which
	ecosystem changes and functions do not cause multi-tropic disturbances.
Very High	When the effects of a stressor or risk can be mitigated within the resources of a project
	and when the outcome of mitigation can return the environment to a condition near to
	that prior to the establishment of the activity, within a reasonable timeframe.

Using the scales above the following example of an assessment matrix for a risk and endpoint can be illustrated. This matrix has been used as the format for this risk assessment of the import, propagation and grow out of Brown Trout in South Africa.

Risk / Stressor		As example: the escape of Brown Trout				
Endpoint		As example: predation on indigenous fish species				
Probability	High		Moderate	Low	Extremely	Negligible
					low	
Severity	Catastrophic		High	Moderate	Low	Negligible
Scope	Extensive		Regional	Local	Project	Negligible
					based	
Permanence	Permanent		Long-lasting	Moderate	Temporary	Short term
					(Periodic)*	(Periodic)*
Confidence	Doubtful		Low	Moderate	High	Very high
Monitoring	Zero		Low	Moderate	High	Very high
Mitigation	Irreversible		Low	Moderate	High	Very high

Table 8:Example of a matrix indicating all categories and scales of risk.

The addition (or submission) of "periodic" under permanence can be used to add additional information with regards to the temporal nature of the effects on the endpoints.

One important aspect, which is not directly addressed in this multi-criteria scaling, is the nature of the receiving environment. The severity of the effect is scaled, but this is only indirectly related to the nature of the receiving environment. As an example, if an activity was proposed or developed in a degraded environment, it will be necessary to adjust the severity of the impact, as opposed to the severity when the same activity was to be undertaken in a pristine environment.

It is important to continuously be mindful of the fact that the analysis, and particularly the management of risk, depends on financial, human, intellectual and other resources. The scaling of risk, and particularly the potential for monitoring and mitigation, should therefore take cognisance of the availability and practical application of financial and human resources.

The identified risks and the scaling of probability, severity, scope, permanence, confidence, mitigation and monitoring must be considered collectively, to arrive at a risk profile. As an example, if an effect on the environment has a "*high*" probability, but with "*low*" severity and "*temporary*" permanence, then the resultant risk can be seen to be acceptable.

9.5. PERCEPTION OF RISK

The nature and perception of risk differs significantly from environment to environment for the same stressors. This difference is caused by factors such as the nature of the endpoint and the surrounding environment, but also significantly by the different manner in which people perceive risk. Risk perception involves people's beliefs, education, attitudes, judgements and feelings, as well as the wider social or cultural values that people adopt towards different risks and their consequences. Factors such as income level, ethnic background, political outlook, public values, historical land use, zoning, lifestyle and psychological condition, inevitably drive the acceptance and perception of varying levels of risk, and the manner in which risk is managed. In this case, it is important that the perception of risk remains in context to the use of Brown trout, the environment in which the use will occur, the use or development scale, the potential for mitigation and other factors.

9.6. **RISK COMMUNICATION**

A comprehensive accurate assessment of risk is worthless if risk is not correctly communicated to planners, managers, industry experts, environmental agencies and stakeholders. In this framework assessment, the communication of risk is not being fully investigated, nevertheless the following notes on communication of risk are important:

- Risk assessment is the first step in an on-going process in which risks must be monitored, mitigated and correctly communicated through tools such as assessments, plans, audits, meetings and more.
- The communication of risk must take cognisance of the nature of the parties to which information is given. This should incorporate consideration of factors such as education, manner in which they are being affected by the risk, social and economic character and more.
- Risk communication must be used to improve the understanding and confidence of initial risk assessment.
- Risk communication must always be clear, transparent, timely and unbiased.
- The communication of risk is the means through which information can be provided to decision making authorities to evaluate the granting of rights (authorisations, permits, concessions etc.) in terms of statutory provisions.

10. SPECIFIC FRAMEWORK ASSESSMENT FOR BROWN TROUT

The methodology above meets the requirements for risk assessment as per Section 14 of the AIS Regulations (GN R 598 of August 2014). However, this BRBA is a framework document that users need to populate with specific and detailed information pertaining to the receiving environment and the nature of their own proposed import, propagation and grow out of Brown trout.

10.1. INVENTORY OF POTENTIAL PATHWAYS AND RISKS

The ecological risks associated with the import, propagation and grow out of Brown trout, have been determined and generically evaluated for the entire South Africa. This information should be used as a starting point towards compiling a project specific risk assessment.

The following pathways between risks or stressors and the endpoint (i.e. the environment) have been identified:

- Escape, which could take on many forms (discussed below).
- The diverse pathways related to the movement of disease.

The following risk endpoints have been identified and make up the risk inventory for assessment:

- The potential for physical (abiotic) damage to the environment.
- The potential for predator displacement.
- The potential for competition for food, habitat niches and other resources.
- The potential for hybridisation.
- The potential for impacts on prey species.
- The potential threat of new or novel diseases.

As indicated, the primary ecological risks in the inventory above are linked to the pathway of escape, and further, with the ability of Brown trout to establish a feral and self-propagating population, were it to escape. This ability is determined by the nature of the facilities in which the fish are kept, and the life history characterises of Brown trout as described in Section 7.

10.2. DISCUSSION OF RISK PATHWAYS

Using the risk inventory above, further information is provided for the respective risks in the sections below. It should be noted that the manifestation of any risk is directly related

to the degree of mitigation, and that the severity of all risks is directly dependant on the level of mitigation.

10.2.1. THE PATHWAY OF ESCAPE

The potential for escape of all life stages must be evaluated from the proposed holding or production facilities. In this regard, consideration must be given to the following potential pathways of escape, which are discussed hereafter:

- Escape during transportation / shipment of ova, fry or fish to an aquaculture facility⁴
- Escape through the incoming water resources
- Escape by means of outflow water
- Escape caused by poor design, system malfunction or poor maintenance
- Escape by means of deliberate or accidental human actions such as theft or human error, including inadvertent actions that cause escape during grading, handling or harvesting
- Escape through predation, where fish are preyed upon and removed as live specimens to the surrounding environment in the process
- Escape due to natural disasters such as flooding

Escape during transportation / shipment

During this process, there is a risk that the containers or packaging materials could be breached, and that ova, fry or fish could be released to the environment. It is generally concluded that although a low probability of escape exists, the chances of any such event leading to the establishment of a feral population is negligible, given that escape during transport is not likely to lead to the fish landing in an aquatic environment in which they will survive. The risk of an

⁴ This BRBA has been compiled in relation to the use of Brown trout for aquaculture. Due cognisance is given to the fact that Brown trout is extensively used and stocked for recreational angling, but this aspect is not the focus of this assessment.

escape event occurring during the shipment process is thus negligibly low, with a high potential for monitoring and mitigation.

Escape through the incoming water resources

In general, escape of Brown trout through incoming water resources are unlikely, given that water is typically supplied to aquaculture facilities through directional flow. Nevertheless, in systems where water is supplied through passive flow with a low velocity (as is often the case with Brown trout farms and hatcheries) and where no other barriers to prevent fish from migrating out of a production facility are in place, escape is possible. Brown trout are strong swimmers with a natural ability to migrate upstream and against a strong flowing current, which means that escape through passive flow is possible.

Where Brown trout are farmed in cage culture systems, some level of escape is highly probably.

Escape through outflow water

Brown trout will move with water from a production facility and colonise the surrounding environment if:

- The physical (e.g. velocity, pressure, temperature) and chemical properties of the water through which the fish move is suitable.
- There are no physical barriers such as screens, filters, soakaway systems etc.
- The receiving environment can support survival.

In fully recirculating systems, the outflow volume can generally be controlled, and water can be released via a range of barriers, which could include the release of water into an environment that is not likely to support survival (such as irrigation to crops). However, in flow through systems and in cage culture it is probable that a pathway for escape exists.

It is important that containment for all life stages (ova, fry, fingerlings, growers and brood stock) be investigated, and the potential for escape established. In certain instances, the potential for escape for adult fish may be absent, while ova or fry may be transferred freely to the surrounding environment.

Escape through poor design, system malfunction or poor maintenance

A pathway for escape (and disease) can be facilitated by poor design, system malfunction and poor maintenance. The design of any system (even fully recirculating systems) should pay attention to the prevention of pathways that could lead to the escape of fish. Likewise, regular maintenance is required to prevent malfunction and the development of situations that could lead to escape.

The most common design and maintenance issues relate to the failure of key components such as tanks, pipes, filters etc. It is important that these critical points be identified and that the consequences of failure are anticipated through predicting a pathway of escape in the event of system failure or malfunction. Doing this will allow an opportunity for the creation of a contingency barrier against the escape of fish (such as an overflow sump or soakaway trench along the anticipated pathway of flow).

Escape by means of deliberate human actions such as theft or human error, including inadvertent actions that cause escape during grading, handling or harvesting.

Theft is a human characteristic that depends on a combination of social and economic factors. Escape through theft of live fish is generally improbable, given that the incentive for theft is mostly around fish as a means to a meal. However, measures such as security systems and access controls should be implemented to prevent theft.

Illegitimately giving or selling fish to third parties, potentially creates a greater risk than theft. Brown trout are widely used in South Africa for recreational angling, and although the BRBA concentrates on aquaculture, many aquaculture facilities generate an income from selling Brown trout for stocking into a wide array of rivers and dams. In some instances, such stocking is repeated annually in systems where Brown trout die off during summer due to elevated water temperature, but in other instances (cooler waters) the fish may survive and even spawn where suitable spawning habitat exists. The current distribution of Brown trout across South Africa is largely attributable to the stocking of fish for angling purposes. Many farmers diligently apply for stocking permits from provincial conservation authorities, while others stock without the required permitting.

Human error is an unavoidable characteristic of all human endeavour and can be directly linked to factors such as level of training, experience, awareness, employment conditions and the nature of the production facility. As with design and maintenance aspects, it is important that critical points and causes of human errors be identified and that the consequences thereof be anticipated through predicting a pathway of escape. Doing this, will allow an opportunity for the creation of a contingency barrier against the escape of fish (such as an overflow sump along the anticipated pathway caused by the human error).

Escape through predation

For fish to escape through predation, a predator must gain access to the fish and prey in such a manner that allows for specimens to be transferred to an escape pathway or into the surrounding environment in a viable state. This is generally uncommon in closed or contained production systems, but can be common in cage culture, where predatory animals (e.g. crocodiles, predatory fish and predatory birds can cause structural damage that potentially leads to escape). Open ponds and open raceways systems for Brown trout can also pose risks around predator assisted escape, where animals such as otters are known to prey on fish.

Escape due to natural disasters such as flooding

Natural disasters such as floods and storms can lead to inundation or structural damage that facilitates the escape of fish. This risk is a function of the siting of facilities, the design of such facilities and the prevalence of natural disasters.

Aquaculture facilities should not be sited in low lying areas that are prone to flooding. Brown trout farms are often located within the flood line of rivers and streams due to their dependency on flowing water, which makes the need for flood prevention measures important.

As with the matters above, it is important that potential weaknesses or risk prone aspects, insofar as natural disasters are concerned, be identified and that the consequences thereof be anticipated through predicting a pathway of escape. Doing this will allow an opportunity for the creation of a contingency barrier against the escape of fish (such as an overflow sump along the anticipated pathway caused by the natural disaster), albeit that contingencies against all natural disasters may be impractical and unachievable.

10.2.2. THE PATHWAY OF DISEASE

Concomitant with all species introductions, there is potential for the introduction of novel diseases (bacterial and viral pathogens, and parasites) into the recipient environment, and these could affect indigenous species and the ecology. These diseases can either originate from the introduced fish, or as a result of contaminated transport water or packaging materials.

The introduction of disease does not necessarily depend on the pathways that may exist for the escape of fish. Disease causing organisms can move from a fish farm into the surrounding environment through the transfer of water (with or without fish), but also through the disposal of dead fish, through the moving of fish farming equipment, on the hands and shoes of people that move through a fish farm and in a myriad of other ways.

The potential for the movement of disease from a fully contained recirculatory system, in which access control and biosecurity measures are strictly adhered to is low, while the potential for the movement of disease from cage farming systems, or through open ponds or raceway systems, is high. In all instances, the most effective means of control is to prevent the introduction of disease-causing organisms. The import of fish into South Africa is subject to veterinary clearance from the Directorate of Animal Health in the

Department of Environment, Forestry and Fisheries (DEFF). In addition to this, the disease protocols and screening for certain notifiable diseases, in terms of the protocols of the World Organisation for Animal Health (OIE), is mandatory and should be applied.

High stocking densities commonly found in hatcheries can lead to outbreaks of parasites and diseases, if the hatchery design and management is not well maintained. Some of the parasites which affect Brown trout may also affect other freshwater finfish. If unknown diseases are introduced, indigenous species may not have an adequate immune system to cope with them, and as a result it can lead to their demise. The diseases that commonly affect Brown trout in South Africa [such as White Spot (*lchthyophthirius multifiliis*), as well as *Aeromonas* or *Streptococci*] occur widely in all water bodies and generally do not become pathogenic under natural conditions outside of the fish farming environment. As these disease-causing organisms are already present in the environment, the farming of Brown trout is generally not regarded as an additional source. Nevertheless, fish farms could harbour other diseases that are novel to the surrounding environment and act as a source of infection to the environment.

10.3. DISCUSSION OF RISK ENDPOINTS

10.3.1. PHYSICAL ABIOTIC DAMAGE TO THE ENVIRONMENT

The risk of Brown trout causing any physical damage to the environment is highly improbable. Albeit that the male of the species can create a small depression in the environment (substrate) as a redd for spawning, their foraging, reproduction and other life history patterns does not cause physical damage to the aquatic environments in which they occur. Accordingly, this risk has been eliminated from further assessment.

10.3.2. PREDATOR DISPLACEMENT

Brown trout are apex predators. Their feeding habit is such that they may impact heavily on populations of prey items (as recorded in Section 6) and they have the ability to outcompete indigenous predatory fish. This supports the notion that Brown trout can cause predator displacement in aquatic systems where other predatory fish are present and where the environmental conditions are conducive to the survival of these fish. Few predatory fish inhabit the high-lying cold stream waters of South Africa, but Brown trout are able to outcompete indigenous predatory fish during winter months in more temperate areas. The common alien invasive species of Largemouth Bass (*Micropterus salmoides*) that can inhabit temperate areas will in most instances displace Brown trout in the summer months.

10.3.3. COMPETITION - FOOD, HABITAT & OTHER RESOURCES

The establishment of a viable feral population of Brown trout can occur wherever the biotic and abiotic requirements of the species are met. In South Africa, the primary limiting factor to the survival of a viable population of Brown trout in any water resource is water temperature. Where Brown trout escape into an environment in which the water temperature is below the lethal limits for the species, they can survive. Marginal environments, the lack of large cold-water rivers, few spawning areas, predatory pressures from birds and otters and angling pressure, mean that Brown trout seldom become truly invasive in South Africa, albeit that they may impact on prey species.

Brown trout can outcompete other aquatic predators (fish, birds, crustaceans etc.) for a common prey source. High-altitude and low temperature rivers and streams in South Africa are often oligotrophic, meaning that nutrient sources are low, leading to low levels of biological activity and associated low abundance of prey items. As Brown trout favour these habitat types, they can compete successfully against other animals for food and habitat niches.

Consideration has been given in the risk assessment to the potential general impacts on biodiversity through related ecological consequences and extended trophic disturbances that arise from off competition for food, habitat and other resources. Escapees from aquaculture facilities are inevitable and occur worldwide, unless appropriate mitigatory methods are applied. Due to its predatory behaviour, Brown trout has the potential to threaten native biodiversity across the narrow climatic and habitat range in which they can survive in South Africa.

10.3.4. HYBRIDIZATION

There are no indigenous species with which Brown trout can hybridise in South Africa. Given this finding, this risk endpoint has been eliminated from further assessment.

10.3.5. IMPACT ON PREY SPECIES

As indicated above, Brown trout are apex aquatic predators under suitable environmental conditions, and their diet includes fish, fish eggs, aquatic crustaceans, molluscs and a range of aquatic invertebrates and vertebrates such as amphibians. This has the potential to impact on the populations of prey species, particularly indigenous fish of cold water and oligotrophic streams and rivers.

10.3.6. EFFECTS OF DISEASE

Assemblage of new stock and high stocking densities commonly found in aquaculture, can lead to disease related issues. The potential impacts of novel diseases introduced into an area through aquaculture can be wide-ranging. Nevertheless, the Brown trout stock that is currently used in South Africa has not been reported to carry diseases of concern; albeit that the national capacity and systems related to health management and monitoring for disease is poor. It is therefore of critical importance that specific national disease management protocols be devised and implemented.

Some of the parasites and diseases which affect Brown trout may also affect other freshwater finfish. If unknown diseases are introduced, indigenous species may not have an adequate immune response to cope. A summary of the symptoms of diseases and/or parasites which have been found internationally to infect Brown trout is provided in Table 9 below (modified from FAO 2012 - 2018). However, to date, none of these diseases have been found in South African Brown trout (despite regular testing of imported ova and cultured adults for Viral Haemorrhagic Septicaemia and Infectious Haemopoietic Necrosis) (DAFF 2012b).

Table 9:	Symptoms of the diseases/parasites which commonly infect Brown trout (modified from
	FAO 2012).

Name of disease or	Common Symptoms
parasite	
Furunculosis	Inflammation of intestine; reddening of fins; boils on body; pectoral fins
	infected; tissues die back.
Vibriosis	Loss of appetite; fins and areas around vent and mouth become reddened;
VISITOSIO	bleeding around mouth and gills; potential high mortality.
Bacterial Kidney Disease	Whitish lesions in the kidney; bleeding from kidneys and liver; some fish
Dactenar Ridney Disease	may lose appetite and swim close to surface; appear dark in colour.
Bacterial Gill Disease	Loss of appetite; swelling & reddening of gills; eventually gill filaments
Bactenal Gill Disease	
Manalalaala	mass together & become paler with a secretion blocking gill function.
Yersiniosis	Loss of appetite; usual effects of systemic bacterial diseases on internal
	organs (pale liver, enlarged spleen); characteristic pink/red tongue
	(caused by small haemorrhages); pinpoint haemorrhaging of the belly.
Infective Pancreatic	Erratic swimming, eventually to bottom of tank where death occurs.
Necrosis	
Salmon Pancreas	Weight loss; emaciation; mortalities.
Disease Virus	
Infective Haematopoietic	Erratic swimming eventually floating upside down whilst breathing rapidly
Necrosis	after which death occurs; eyes bulge; bleeding from base of fins.
Viral Haemorrhagic	Bulging or bleeding eyes; pale gills; swollen abdomen; lethargy.
Septicaemia	
White Spot	White patches on body; becoming lethargic; attempt to remove
	parasites by rubbing on side or bottom of tank.
Costiasis	Blue-grey slime on skin which contains parasites.
Ciliated Protozoan	Flashing; rubbing the gill cover & body against the tank; darkening of the
Parasite	skin; lethargy; breathing difficulties
Fluke	Parasites attached to caudal and anal fins; body and fins erode, leaving
	lesions that are attacked by Saprolegnia.
Kudoasis	Lethargy & paleness. Its presence does reduce product quality & value by
	affecting the appearance & texture of the flesh.
Proliferative Kidney	Infected fish listless; swimming in circles; kidneys become enormous &
Disease	nodular, dotted with gray spots

It is important to consider the ecological risk of disease against the background of historical and current fish import practices for the aquarium and ornamental fish trade in South Africa. Very few health checks are done for the import of many fish species.

10.4. ASSESSMENT SCORING OF RISK LEVELS

With reference to the pathways and risk inventory in Section 10.1, the following sections illustrate the outcome of the assessment of risk levels. As a national risk framework, it is impossible to accurately determine the risk levels for each instance in which Brown trout is used, or in which it is being proposed for use in aquaculture or introduction. Moreover, it is impossible to determine the precise levels of risk based on the design of an individual aquaculture project, and the level of mitigation that will applied. For these reasons, the scoring that follows must be used as a point of departure to provide a generic framework, which will require further detailed assessment for individual projects.

10.4.1. RISK PATHWAYS

The relationship between a risk pathway and the endpoint has been illustrated in Section 9.3. It should be noted that the probably of a pathway such as escape refers specifically to the probability (chance) of escape, and not to the probability of the escape event leading to an impact or endpoint. Likewise, the severity refers to the severity (quantity) of escape, the scope to the distribution of escapees and permanence to the survival and propagation of the escapees. These aspects should not be confused with the characterisation of the endpoints or impacts.

The risks associated with the respective pathways differ greatly between the respective production systems used in aquaculture (i.e. ponds, raceways, cages, recirculatory systems etc.) For this reason, the tables hereafter depict an aggregate score for South Africa in general. Note that the risk of escape associated with the stocking of Brown trout as a recreational angling species is virtually impossible to quantify in a national framework, given that each waterbody that is stocked will have different characterises that contribute to the broader spread of the species into surrounding natural waters. For this reason, the application of this risk assessment methodology to aquaculture facilities, will generally not cover the risks associated with stocking Brown trout for recreational purposes.

a. The risk of Brown trout escaping during transit between hatcheries and from suppliers to farmers.

Risk	Escape						
Pathway	Escape during transp	ort or transit					
Probability	High	Moderate	Low	Extremely low	Negligible		
Severity	Catastrophic	High	Moderate	Low	Negligible		
Scope	Extensive	Regional	Local	Project based	Negligible		
Permanence	Permanent	Long-lasting	Moderate	Temporary	Short term		
Confidence	Doubtful	Low	Moderate	High	Very high		
Monitoring	Zero	Low	Moderate	High	Very high		
Mitigation	Irreversible	Low	Moderate	High	Very high		

Table 10: Risk pathway characterisation related to escape during transport and transit.

b. The risk of Brown trout escaping through inflow water.

 Table 11:
 Risk pathway characterisation related to escape through the inflow water.

Risk	Escape	Escape						
Pathway	Escape through inflow water							
Probability	High	Moderate	Low	Extremely low	Negligible			
Severity	Catastrophic	High	Moderate	Low	Negligible			
Scope	Extensive	Regional	Local	Project based	Negligible			
Permanence	Permanent	Long-lasting	Moderate	Temporary	Short term			
Confidence	Doubtful	Low	Moderate	High	Very high			
Monitoring	Zero	Low	Moderate	High	Very high			
Mitigation	Irreversible	Low	Moderate	High	Very high			

c. The risk of Brown trout escaping through outflow water.

Table 12:Risk pathway characterisation related to escape through the outflow water.

Risk	Escape								
Pathway	Escape through outfle	Escape through outflow water							
Probability	High	Moderate	Low	Extremely low	Negligible				
Severity	Catastrophic	High	Moderate	Low	Negligible				
Scope	Extensive	Regional	Local	Project based	Negligible				
Permanence	Permanent	Long-lasting	Moderate	Temporary	Short term				
Confidence	Doubtful	Low	Moderate	High	Very high				
Monitoring	Zero	Low	Moderate	High	Very high				
Mitigation	Irreversible	Low	Moderate	High	Very high				

d. The risk of Brown trout escaping through poor design, system malfunction and/or poor maintenance to aquaculture facilities.

Table 13:Risk pathway characterisation related to escape through poor design, system malfunction
and/or poor maintenance.

Risk	Escape	Escape						
Pathway	Escape due to poor design, system malfunction and/or poor maintenance							
Probability	High	High Moderate Low Extremely low Negligib						
Severity	Catastrophic	High	Moderate	Low	Negligible			
Scope	Extensive	Regional	Local	Project based	Negligible			
Permanence	Permanent	Long-lasting	Moderate	Temporary	Short term			
Confidence	Doubtful	Low	Moderate	High	Very high			
Monitoring	Zero	Low	Moderate	High	Very high			
Mitigation	Irreversible	Low	Moderate	High	Very high			

e. The risk of Brown trout escaping through deliberate human actions such as theft or human error.

 Table 14:
 Risk pathway characterisation related to escape through theft or human error.

Risk	Escape	Escape						
Pathway	Escape due to huma	Escape due to human actions such as theft or human error (excl. recreational stocking)						
Probability	High	Moderate	Low	Extremely low	Negligible			
Severity	Catastrophic	High	Moderate	Low	Negligible			
Scope	Extensive	Regional	Local	Project based	Negligible			
Permanence	Permanent	Long-lasting	Moderate	Temporary	Short term			
Confidence	Doubtful	Low	Moderate	High	Very high			
Monitoring	Zero	Low	Moderate	High	Very high			
Mitigation	Irreversible	Low	Moderate	High	Very high			

f. The risk of Brown escaping through predation, where fish are preyed upon and removed as live specimens to the surrounding environment.

Risk	Escape						
Pathway	Escape due to predation						
Probability	High	Moderate	Low	Extremely low	Negligible		
Severity	Catastrophic	High	Moderate	Low	Negligible		
Scope	Extensive	Regional	Local	Project based	Negligible		
Permanence	Permanent	Long-lasting	Moderate	Temporary	Short term		
Confidence	Doubtful	Low	Moderate	High	Very high		
Monitoring	Zero	Low	Moderate	High	Very high		
Mitigation	Irreversible	Low	Moderate	High	Very high		

Table 15: Risk pathway characterisation related to escape through predation.

g. The risk of Brown trout escaping through natural disasters such as flooding.

 Table 16:
 Risk pathway characterisation related to escape through natural disasters.

Biodiversity Risk and Benefit Assessment for Brown trout (Salmo trutta) in South Africa

Risk	Escape							
Pathway	Escape due to natura	l disasters						
Probability	High	Moderate	Low	Extremely low	Negligible			
Severity	Catastrophic	High	Moderate	Low	Negligible			
Scope	Extensive	Regional	Local	Project based	Negligible			
Permanence	Permanent	Long-lasting	Moderate	Temporary	Short term			
Confidence	Doubtful	Low	Moderate	High	Very high			
Monitoring	Zero	Low	Moderate	High	Very high			
Mitigation	Irreversible	Low	Moderate	High	Very high			

h. The risk of Brown trout serving as vector for the introduction of novel diseases and pathogens (including parasites).

 Table 17:
 Risk pathway characterisation related to spread of novel diseases.

Risk	Spread of disease	Spread of disease						
Pathway	Various disease path	Various disease pathways - water, air or direct contact						
Probability	High	High Moderate Low Extremely low Negligible						
Severity	Catastrophic	High	Moderate	Low	Negligible			
Scope	Extensive	Regional	Local	Project based	Negligible			
Permanence	Permanent	Long-lasting	Moderate	Temporary	Short term			
Confidence	Doubtful	Low	Moderate	High	Very high			
Monitoring	Zero	Low	Moderate	High	Very high			
Mitigation	Irreversible	Low	Moderate	High	Very high			

10.4.2. RISK ENDPOINTS/IMPACTS

It should be noted that the probably of an endpoint or an impact such as predator displacement refers specifically to the probability (chance) of impact, and not to the probability of the pathway that led to the impact or endpoint. Likewise, the severity refers to the severity (quantity) of the impact, the scope to the distribution of the impact and the permanence to the duration of the impact. These aspects should not be confused with the characterisation of the pathway.

a. The risk of Brown trout causing physical (abiotic) damage to the environment.

 Table 18:
 Risk endpoint characterisation related to physical damage to the environment.

Risk	Life history characteri	Life history characteristics of Brown Trout						
Endpoint / Impact Physical (abiotic) damage to the environment								
Probability	High	Moderate	Low	Extremely low	Negligible			
Severity	Catastrophic	High	Moderate	Low	Negligible			
Scope	Extensive	Regional	Local	Project based	Negligible			
Permanence	Permanent	Long-lasting	Moderate	Temporary	Short term			
Confidence	Doubtful	Low	Moderate	High	Very high			
Monitoring	Zero	Low	Moderate	High	Very high			
Mitigation	Irreversible	Low	Moderate	High	Very high			

b. The risk of Brown trout competing with and/or displacing other predatory species.

 Table 19:
 Risk endpoint characterisation related to predator competition and displacement.

Risk	Life history characteri	Life history characteristics of Brown Trout						
Endpoint / Impact Competition and displacement of predatory species								
Probability	High	Moderate	Low	Extremely low	Negligible			
Severity	Catastrophic	High	Moderate	Low	Negligible			
Scope	Extensive	Regional	Local	Project based	Negligible			
Permanence	Permanent	Long-lasting	Moderate	Temporary	Short term			
Confidence	Doubtful	Low	Moderate	High	Very high			
Monitoring	Zero	Low	Moderate	High	Very high			
Mitigation	Irreversible	Low	Moderate	High	Very high			

c. The risk of Brown trout causing impacts related to competition for food, habitat niches and other resources.

Table 20:Risk endpoint characterisation related to competition for food, habitat and other
resources.

Risk	Life history characteristics of Brown Trout						
Endpoint / Impact	Competition for food, habitat niches and other resources						
Probability	High	Moderate	Low	Extremely low	Negligible		
Severity	Catastrophic	High	Moderate	Low	Negligible		
Scope	Extensive	Regional	Local	Project based	Negligible		
Permanence	Permanent	Long-lasting	Moderate	Temporary	Short term		
Confidence	Doubtful	Low	Moderate	High	Very high		
Monitoring	Zero	Low	Moderate	High	Very high		
Mitigation	Irreversible	Low	Moderate	High	Very high		

d. The risk of Brown trout impacting on potential prey species.

 Table 21:
 Risk endpoint characterisation related to impacts on prey species.

Risk	Life history characteristics of Brown Trout							
Endpoint / Impacts on prey species								
Probability	High	Moderate	Low	Extremely low	Negligible			
Severity	Catastrophic	High	Moderate	Low	Negligible			
Scope	Extensive	Regional	Local	Project based	Negligible			
Permanence	Permanent	Long-lasting	Moderate	Temporary	Short term			
Confidence	Doubtful	Low	Moderate	High	Very high			
Monitoring	Zero	Low	Moderate	High	Very high			
Mitigation	Irreversible	Low	Moderate	High	Very high			

e. The risk of Brown trout acting as a vector for the introduction of disease and pathogens.

 Table 22:
 Risk endpoint characterisation related to disease and pathogens.

Risk	Life history characteristics of Brown Trout										
Endpoint / Impact Multiple disease related impacts											
Probability	High	Moderate	Low	Extremely low	Negligible						
Severity	Catastrophic	High	Moderate	Low	Negligible						
Scope	Extensive	Regional	Local	Project based	Negligible						
Permanence	Permanent	Long-lasting	Moderate	Temporary	Short term						
Confidence	Doubtful	Low	Moderate	High	Very high						
Monitoring	Zero	Low	Moderate	High	Very high						
Mitigation	Irreversible	Low	Moderate	High	Very high						

10.5. SUMMARY OF RISK PROFILE

The pathway and endpoints of the risks that have been set to analysis above can be summarized to arrive at an overall risk profile. The characterisation of pathways and endpoints (aggregate for all production systems and environments) is summarized in the following tables:

	Risk Pat	hways			Risk End Point or Impacts								
Risk	Transit	Inflow water	Outflow water	Design, malfunction or maintenance	Theft or human error	Predation	Natural disasters	Disease pathways	Physical damage	Compete or displace predators	Competition food, niches & resources	Impact prey species	Disease impacts
Probability	E Low	Low	Mod	Mod	Mod	E Low	Low	Low	Neg	Mod	Mod	High	Low
Severity	Low	Mod	Mod	Mod	Mod	Mod	Mod	Low	Neg	Mod	Mod	High	Low
Scope	Local	Local	Local	Local	Local	Local	Local	Local	Local	Local	Local	Local	Local
Permanence	Mod	Mod	Mod	Mod	Mod	Mod	Mod	Mod	Short T	Mod	Mod	Long L	Mod
Confidence	High	Mod	Mod	Mod	Mod	High	Mod	Mod	V High	High	High	High	Mod
Monitoring	Mod	Mod	Mod	Mod	Mod	Mod	Mod	Mod	High	Mod	Mod	Mod	Mod
Mitigation	V High	High	High	V High	High	High	High	High	Mod	Low	Low	Low	High

Table 23: Risk profile characterised by risk pathways and risk endpoints.

Neg=Negligible, Mod=Moderate, Reg=Regional, Perm=Permanent, E Low=Extremely Low, Proj B=Project Based, Ext=Extensive, Long L=Long Lasting, Short T=Short Term, Temp=Temporary, V High=Very High, Irrev=Irreversible

Using the table above, a numeric scoring can be used to weigh and prioritise the potential risks of greatest concern. Various mathematical methods have been used for risk scoring to prioritise the importance or interrelatedness between the numerical weighting of either probability, severity, scope and/or permanence. In the methodology that has been applied to this BRBA, a selection of 4 consecutive numbers (weights) has been given to each of the five categories under probability and severity; spanning from 1 (high) to 20 (low), to correspond with high to negligible probability and very high to negligible severity, respectively. Similarly, a selection of 3 consecutive numbers, spanning from 1 (high) to 15 (low), has been used for scope and permanence, to achieve the greater relevance (weight) to probability and severity, which is sometimes achieved by applying multiplication of the scores in these categories. Given that confidence, monitoring and mitigation are based largely on judgements of value, and not on the actual nature of the impact or risk to the environment, 2 consecutive numbers, spanning from 1 (low) to 10 (high) has been used for these categories.

To illustrate this, the following numeric values are given to the respective scales:

Probability	Hig	High			Moderate				Low				Extr	emel	y low		Negligible				
	1	2	3	4	5	6	7	8	9	10	11	12	13	14	15	16	17	18	19	20	
Severity	Vei	Very high			High			Moderate				Low	Low				Negligible				
	1	2	3	4	5	6	7	8	9	10	11	12	13	14	15	16	17	18	19	20	
Scope	Ext	ensiv	ve		Regional			Local				Pro	Project based				Negligible				
	1	2		3	4	5		6	7	8		9	10	1'	1	12	13	14	4	15	
Permanence	Permanent			Long-lasting			Moderate			Temporary			Short term								
	1	2		3	4	5		6	7	8		9	10	1'	1	12	13	14	4	15	
Confidence	Do	ubtfu	l		Low			Moderate			High				Very high						
	1		2		3		4		5		6	6		7 8			9		10		
Monitoring	Zero				Low			Moderate				Hig	ו			Very high					
	1		2		3		4	4		5		6		7		8		9		10	
Mitigation	Irre	vers	ible		Low			Moderate			High				Very high						
	1		2		3		4		5		6		7		8		9		10		

 Table 24:
 Numeric values associated with risk characterisation.

Using this method, an impact or risk that is very probable, that has severe effects, a broad scope, long permanence and that is predicted with little confidence, and that is difficult to monitor and mitigate can score a theoretical low overall value/weight of 7. Alternatively, a negligible impact or risk that is unlikely to occur, with limited scope, a

short lifespan and which can be predicted with confidence, and that can be monitored and mitigated, can score a theoretical high overall value of 100. Using this numeric allocation to illustrate risk is convenient in that low scoring risks pose a threat to the environment, while high scoring risks are acceptable.

The scoring of evaluated pathways and risk endpoints for Brown trout is as follows (table next page):

	Risk Pat	hways			Risk End Point or Impacts								
Risk	Transit	Inflow water	Outflow water	Design, malfunction or maintenance	Theft or human error	Predation	Natural disasters	Disease pathways	Physical damage	Compete or displace predators	Competition food, niches & resources	Impact prey species	Disease impacts
Probability	16	12	8	8	8	13	12	10	19	6	7	4	10
Severity	14	12	11	11	11	12	12	16	20	10	10	6	16
Scope	8	8	8	8	8	8	8	8	9	8	8	8	8
Permanence	7	7	7	7	7	7	7	7	15	7	7	6	7
Confidence	8	6	6	6	6	7	6	5	9	8	8	9	5
Monitoring	6	5	5	5	6	6	6	6	8	6	6	6	6
Mitigation	10	8	8	9	8	8	8	8	5	3	3	3	8
Total Score	69	58	53	54	54	61	59	60	85	48	49	42	60

Table 25: Score allocation to the risk profile before mitigation.

+

Notwithstanding all factors considered, as a general rule, scores above 50 denote acceptable levels of risk and those below 50, unacceptable. The score allocation, although subjective and debatable, has been done based on information in this BRBA.

When considering the pathways for the manifestation of risks, the scores for escape through theft or human error, poor design and malfunction or a lack of maintenance, and escape through outflow water, demonstrate that they pose the greatest threats. However, these aspects show a high potential for monitoring and mitigation, meaning that effective risk pathway management could see a lowering of the potential impact to endpoints.

With due consideration to the pathways above, the scores for the ecological endpoints or impacts related to competition for food, habitat niches and resources, as well as predator displacement, are relevant. However, of all the ecological endpoints, the risk to prey species is of greatest concern. The absolute prevention of escape is the only effective means of mitigation against this risk, which means that Brown trout should not be farmed in areas where they have not been introduced previously.

Note that this scoring methodology has been used to grade the potential negative risks and impacts only. The potential positive impacts of establishing a compliant Brown trout aquaculture sector in South Africa have not been considered (see Section 11 below). Reports abound across South Africa of unlawful distribution of Brown trout by unscrupulous anglers, farmers and non-abiding aquaculture facilities. It is for this very reason that the establishment of a compliant aquaculture sector is important in order to curb the illegal distribution of these fish.

11. KEY ECONOMIC, SOCIAL AND SOCIETAL CONSIDERATIONS

The risk profile above is based on the potential negative environmental or ecological consequences related to the use and introduction of Brown trout. These risks must be considered in a balanced manner in conjunction with potential economic, social and societal considerations (Wise *et al* 2007).

Globally, and in South Africa, the demand for Brown trout is limited to a small angling fraternity. Moreover, these fish are not used as a table fish in South Africa. Nevertheless, the interest in this species from a recreational angling point of view has resulted in several Rainbow trout hatcheries seasonally spawning wild caught stocks, maintaining small brood stock populations or importing small numbers of ova. In most instances these farms are operated on principles of environmental sustainability, albeit that certain farms ignore the impacts and consequences of introducing Brown trout into areas where they have not occurred historically. The market for Brown trout as a recreation species for stocking into seasonally and permanently suitable still waters and rivers could potentially lead to the introduction of these fish into areas where they have not occurred historically and permanently suitable still waters and rivers could potentially, or into areas where they may have occurred but have been excluded from surviving due to climate or a lack of suitable spawning grounds.

The establishment of a formal and lawful Brown trout aquaculture sector to supply to the recreational angling market, in specific areas and in which the risks are known and mitigated, is the most prudent response to the potential ecological impacts. This will also contribute to the furtherance and success of aquaculture in South Africa, which is a clear objective of the current policies and strategies adopted by the South African Government, particularly the Department of Environment, Forestry and Fisheries (DEFF). However, given the limited application of these fish, broadscale social and economic advantages are limited mainly to those derived from the tourism industry that depend on recreational trout angling, rather than on aquaculture of the species.

Ultimately, the use of Brown trout should only be permitted in areas where the potential invasion of the species is either limited by climate, or where invasion has already occurred, Due consideration should be given to the fact that selected areas of suitable habitat may exist within conservation areas or areas of specific ecological significance. Hence, the use of Brown trout should not be permitted in these areas.

It is important to consider the potential socio-economic consequences that may result from the manifestation of any of the ecological impacts. Were Brown trout to become established across the climatic range in which they can survive in South Africa, the socio-economic consequences are a loss of biodiversity caused by predation – primarily of susceptible fish species, none of which support any commercial fisheries. The establishment of Brown trout (regardless of the probability thereof), holds no direct threat to humans or any human livelihoods.

The contribution of Brown trout to South Africa's aquaculture output is virtually zero. The direct advantaged related to the aquaculture of this species is thus very limited. However, the value that is derived from the tourism sector associated with recreational angling for the species adds economic importance. The recreational angling market serves as a significant pillar of support to the trout related tourism market in certain areas of the Western Cape, the Eastern Cape, KwaZulu Natal and Mpumalanga.

Although the tourism value related to trout angling rests mainly on Rainbow trout, Brown trout plays an important supporting role in diversifying the recreational options offered to anglers. A study completed in Rhodes village, North Eastern Cape, found that the Rainbow trout angling industry in the village generates approximately R 5.658 million annually, with 39 direct jobs (for a village population of 600 persons) (Du Preez & Lee 2010). Some of this value is no doubt derived from the availability of Brown trout also. Another study, which investigated the economic impacts of trout angling in the Mhlatuze Water Management Areas, found that the recreational fishing industry in that area provides R18 000 per km of river (Anchor Environmental Consultants 2010). Towns such as Dullstroom in Mpumalanga are economically dependent on the presence of both Rainbow and Brown trout as a recreational angling species.

The direct value related to farming and sale of Brown trout from aquaculture in South Africa is unknown. It is however far less than that of Rainbow trout and is not likely to be more than R 2 million per annum. Likewise, direct employment in South African Brown trout aquaculture is unknown and likely only practiced as a minor employment task on Rainbow trout farms.

12. BALANCED COST OF ERADICATION

Given the marginal climatic and habitat conditions for Brown trout (especially the absence of suitable spawning grounds), there are numerous examples of areas in which Brown trout have been stocked and have not persisted. Seasonal restocking of

recreational angling waters attests to this. Brown trout do however survive in cooler streams and rivers, where eradication efforts have only been through the passive means of angling and preventing restocking.

In the US partial eradication has been reported by electrofishing is small streams (Moore *et al* 1986) to improve habitat conditions for indigenous Brook trout (*Salvelinus fontinalis*). The piscicide Rotenone has been used under a number of selected conditions to eradicate Brown trout, but it is accepted that this should not be used as a universal tool for eradication, given its toxicity to other fish.

A balanced view must be taken of the potential ecological cost of Brown trout invasion and the potential cost of eradicating the fish. This cannot be approached as an actual cost as an expense of this nature must be weighed up against the ecological costs and the net gain of benefits that would result from an eradication effort. Given the ecological costs, the potentially impacted species, the nature of the receiving environment, the net gains from a Brown trout farming industry and the limited risk towards human beings, it is suggested that the cost of actively eradicating Brown trout would be unwarranted in most instances. The climatic and other habitat associated control mechanisms outweigh any benefits that may accrue from the actual expense associated with active eradication. Management through selected zones in which Brown trout should be excluded and the granting of permits in areas where Brown trout survive seasonally or in areas that have been invaded historically, would constitute a more practical approach.

Despite the balanced view above, the "*polluter pays*" principle in Section 28 of the National Environmental Management Act 107 of 1998 may apply, in terms of which the onus to cover the costs associated with environmental degradation, lies with the developer or proponent, which in this case will be the party responsible for release of Brown trout into an environment in which it may cause invasion.

13. RISK MONITORING

The potential for monitoring of the respective pathways and risks have been analysed as part of the assessment. Monitoring is a key aspect towards bolstering the acceptability of

risk as it provides a mechanism for tracking risks through a project cycle, and it increases confidence in future assessments. Other important reasons for monitoring relate to environmental protection, research, traceability, market requirements and selfassessment of performance.

Threshold limits should be identified before allowing for the use of Brown trout in any specific area. The full extent of the monitoring programme should be documented in a monitoring plan so that there is clarity on what will be monitored, how, for how long and the manner in which it should be recorded and reported. Monitoring must take account of practicality and especially the cost effectiveness in relation to the levels of identified risks.

The following preliminary monitoring requirements could be considered for inclusion in a monitoring programme for associated with the use of Brown trout in aquaculture. It is further recommended that the monitoring regime be subjected to regular external verification by an independent specialist.

- Monitoring regime for all transit and receipt of new batches of fish to determine origin, numbers, quarantine procedures and disease status.
- Ongoing monitoring for fish health and disease.
- A monthly inspection of the sumps, screens, filters and other discharge systems through which outflow water flows.
- A monthly inspection of all maintenance, as well as integrity, functioning and contingency planning for the operation of production facilities.
- A six-monthly review of the training levels and ability of personnel, to minimise the risk of human error.
- A six-monthly review of security to prevent theft.
- A six-monthly review of fish stock records.

14. RISK CONTROL MEASURES AND MITIGATION

Controlling the spread of an invasive species through prevention is thought to be the most cost-effective means (Leung *et al.* 2002). It was illustrated in the analysis of

pathways and risks that mitigation could lead to lowered levels of severity, scope, longevity etc. Such mitigation measures should be recorded, implemented, audited and reported; both internally and, if required, externally by an independent specialist.

The following preliminary mitigation measures could be considered for inclusion as conditions related to the issuing of permits for the use of Brown trout in aquaculture (see also O'Sullivan 1992, Pillay 1992, Garrett *et al* 1997, Midlen *et al* 1998, Fernandes *et al* 2002, Hinrichsen 2007 & 2013, AU-IBAR 2016).

The prevention of escape through transit:

- Obtain fish from a single, reputable and permitted suppliers.
- Use best packaging materials and techniques, as well as reputable transit agencies.
- Keep accurate dispatch and receipt records of fish stocks.

The prevention of escape through inflow and outflow water:

- Implementation of mechanisms to prevent facilities from flooding due to overfilling or tank/pipe failure.
- The implementation of a dedicated maintenance schedule and the appointment of human resources dedicated to system maintenance.
- Use and maintenance of screens over outlet pipes. The creation of physical barriers around the facility can also be effective in preventing escape (Novinger & Rahel 2003).
- All outlet and inlet pipes should have mesh screens which will prevent the escape of eggs from the hatchery and fry from the grow-out facilities.

The prevention of escape caused by design, malfunction or maintenance issues:

• The use of best technology and management to prevent poor design and malfunction, including the implementation of backup systems and contingency plans in case of system failure.

The prevention of theft of fish:

- Ensure that access is strictly controlled and that facilities remain locked when personnel are not in attendance.
- Educate personnel in their responsibility towards the maintenance of security.
- Maintain and review an accurate stock record.

For the prevention of human errors:

- The training of personnel to reduce the possibility of human error.
- The appointment of suitably qualified personnel.
- The implementation of adequate supervision systems.

The prevention of escape caused by predation:

- Keep facilities locked when personnel are not in attendance.
- Ensure that predators such as otters and birds cannot access the facilities.

Precautions against escape cause by natural disasters:

- Facilities must remain outside of the flood line where possible. Infrastructure should be built to resist the impacts of floods.
- Maintenance of facilities to prevent structural failure in storms and wind.

The prevention of risks associated with foreign disease and pathogens:

- Fish or ova may only be bought from certified disease-free suppliers and such imports should meet all further requirements that may be determined by the State Veterinarian.
- Upon receipt, all fish or ova should be subjected to quarantine.
- Packaging materials for every shipment must be new and destroyed after shipping.

- Water in which fish were transported must be released into the quarantine facilities.
- Limit access to the production facilities.
- Prevent use of equipment from other fish farming facilities.
- Once in the production system, a fish health monitoring program must be applied, cooperatively with a registered South African veterinarian, and (if need be) the closest State Veterinarian. Animal health experts from the Department of Environment, Forestry and Fisheries (DEFF) may also be approached [South African Aquaculture Fish Monitoring and Control Programme (DAFF, 2015)].

15. BENEFIT / RISK TRADE-OFF

In all development, the use of benefit versus risk tradeoffs is common. Most such tradeoffs are done rapidly and without detailed analysis and many involve financial risks and tradeoff is between potential gains in profits against the factors that may cause financial losses. In the ecological and environmental context, the tradeoff is between viability of an aquaculture development against levels of acceptable environmental risk. This encompasses the process of precautionary decision making.

It is not possible for a proposed aquaculture activity to have no risk or impact and there is usually a trade-off between acceptable environmental risk and socio-economic benefits. This trade-off is normally defined as acceptable limits of effects.

Benefit and risk tradeoff can become a highly complicated exercise when assigning objective and comparable values to these. Although this tradeoff is not being pursued in this report, considering the risk profile indicated above in conjunction with the advantages and potential benefits from the use of Brown trout for aquaculture, one can arrive at an acceptable risk tradeoff in which the use of this species should be permitted in areas where it will not be able to cause invasion and in areas where invasion has already taken place.

16. **RECOMMENDATIONS**

Risk assessment techniques have been applied to all the major risk components related to the use of Brown trout for aquaculture in South Africa. This risk assessment should only serve as a framework around which the risk of any individual project and/or location can be investigated. The focus should remain on preventing the spread or deliberate introduction on Brown trout into new areas or river systems where they do not occur. Ongoing deliberations between conservations authorities (DEFF and provincial authorities), representatives of the Brown trout farming sector and scientists should formulate an approach for new projects based on the following position taken from the results of this risk assessment:

- a. In areas where Brown trout cannot survive climatically (using the distribution maps formulated by SANBI in Section 7.10), the farming and stocking of Brown trout should be permitted regardless.
- b. In areas where Brown trout can survive from a climatic point of view, the establishment of a new production facility should be subjected to a project specific risk assessment that looks into the impacts and benefits (Ellender et al, 2014b), and which risk assessment must include the identification of areas into which fish may be supplied for recreational use (i.e. angling). Pending the outcome of such an assessment, new facilities should be permitted in areas where Brown trout already occur as self-sustaining populations, with due consideration that no new facilities should be established inside of designated protected areas or in catchments where it can be reasonably established that the introduction of Rainbow trout poses a threat to aquatic fauna.

17. CONCLUSION

This BRBA has illustrated that the primary risk related to the use of Brown trout in aquaculture in South Africa is its potential impact to populations of indigenous fish many of which are endangered or vulnerable

REFERENCES

- 1. Alborali L. 2006. Climate variations related to fish diseases and production. Veterinary Research Communications.
- Alexandratos N, Bruinsma J. 2012. World agriculture towards 2030/2050: The 2012 revision. ESA Working Paper No. 12-03. Rome, FAO.
- 3. Allendorf FW, Leary RF, Spruell P, Wenburg JK. 2001. The problems with hybrids: Setting conservation guidelines. Trends in Ecology & Evolution.
- Alp, A., Erer, M. & Kamalak, A. 2010.Eggs Incubation, Early Development and growth in Frys of Brown Trout (Salmo trutta macrostigma) and Black Sea Trout (Salmo trutta labrax). Turkish Journal of Fisheries and Aquatic Sciences 10: 387-394.
- Anchor Environmental Consultants. 2010. The nature, distribution and value of aquatic ecosystem services of the Olifants, Inkomati and Usutu to Mhlatuze Water Management Areas. Contract report for Department: Water Affairs and Forestry.
- Anderson MC, Adams H, Hope B, Powell M. 2004. Risk assessment for invasive species. Risk Analysis 24: 787-793.
- 7. Arzel J, Metailler R, Huelvan C, Faure A & Guillaume J. 1992. The specific nutritional requirements of sea trout (*Salmo trutta*). Búvísindi, Icelandic Agricultural Science 6:77-92.
- 8. AU-IBAR and SADC, 2016. Regional Framework on Environmental Management for Sustainable Aquaculture Development in Africa Southern African Region. AU-IBAR Reports.
- 9. Barbat-Leterrier A, Guyomard R & Krieg F. 1989. Introgression between introduced domesticated strains and mediterranean native populations of sea trout (*Salmo trutta L*.). Aquatic Living Resources 2:215-223.
- 10. Bartley D & Casal CV. 1998. Impacts of introductions on the conservation and sustainable use of aquatic biodiversity. FAN Aquaculture Newsletter.
- 11. Bartley DM. 2006. Introduced species in fisheries and aquaculture: Information for responsible use and control. Rome, FAO.
- 12. Behnke RJ, Williams T. 2007. "Brown Trout-Winter 1986". About Trout: The Best of Robert J. Behnke from Trout Magazine. Guilford, CT: Globe Pequot.
- 13. Brungs WA, Jones BR. 1977. Temperature Criteria for Freshwater Fish: Protocol and Procedures. US Environmental Protection Agency Environmental Research Laboratory, Duluth, Minn.
- 14. Burgman MA. 2001. Flaws in subjective assessments of ecological risks and means of correcting them. Australian Journal of Environmental Management.
- 15. Burgman MA. 2005. Risks and Decisions for Conservation and Environmental Management. Cambridge, UK. Cambridge University Press.
- 16. Cadwallader PL and Backhouse BN. 1983. A Guide to the Freshwater Fish of Victoria. Government Printer, Melbourne.
- 17. Cambray JA & Pister EP. 2002. The role of scientists in creating public awareness for the conservation of fish species: African and American case studies. In: MJ Collares-Pereira, IG Cowx & Coelho MM (eds) Conservation of Freshwater Fishes: Options for the Future. Oxford: Fishing News Books, Blackwell Science.
- 18. Cambray, J.A. 2003. Impact on indigenous species biodiversity caused by the globalization of alien recreational freshwater fisheries. Hydrobiologia 500: 217–230.
- 19. Cambray JA. 2003a. The global impact of alien trout species a review; with reference to their impact in South Africa. African Journal of Aquatic Science.

- 20. Centre for Environment, Fisheries & Aquaculture Science (UK). 2013. Decision support tools for the identification and management of invasive non-native aquatic species.
- 21. Chelenkova P, Petkova R, Yochev S, Vasilev M & Chakarov S. 2011. Brown Trout-Salmon Hybrids in Bulgarian Rivers are not a Red Herring. Biotechnology & Biotechnological Equipment, 25:4.
- 22. Clark B & Ratcliffe G (eds). 2007. Berg River Baseline Monitoring Programme: Final Report Volume 5: Synthesis. Publication No P WMA 19/G10/00/2107. Pretoria: Department of Water Affairs.
- 23. Colin McGowan C & Davidson WS. 2011. Unidirectional Natural Hybridization between Brown Trout (*Salmo trutta*) and Atlantic Salmon (*S. salar*) in Newfoundland. Canadian Journal of Fisheries and Aquatic Sciences.
- 24. Copp GH, Britton JR, Cowx IG, Jeney G, Joly JP, Gherardi F, Gollasch S, Gozlan RE, Jones G, MacLeod A, Midtlyng PJ, Miossec L, Nunn AD, Occhipinti-Ambrogi A, Oidtmann B, Olenin S, Peeler E, Russell IC, Savini D, Tricarico E & Thrush M. 2008. Risk assessment protocols and decision-making tools for use of alien species in aquaculture and stock enhancement. EU Co-ordination Action Project: IMPASSE Environmental impacts of alien species in aquaculture, Deliverable report 3.2.
- 25. Courtenay WR, Williams JD. 1992. Dispersal of exotic species from aquaculture sources, with emphasis on freshwater fishes. Dispersal of living organisms into aquatic ecosystems. Maryland Sea Grant Publication, College Park, Maryland.
- 26. Covello VT. Merkhofer MW. 1993. Risk Assessment Methods: Approaches for assessing health and environmental risks. Plenum Press, New York.
- 27. DAFF. Biodiversity Risk and Benefit Assessment (BRBA) of Alien Species in Aquaculture in South Africa.
- 28. DAFF. 2014. Aquaculture Yearbook. Department of Agriculture, Forestry and Fisheries. South Africa.
- 29. Del Vecchio M. 2013. Cosmopolitan Trout: The 1883 Fisheries Exhibition and the Global Expansion of Fish Culture. Environment & Society Portal, Arcadia (2013). Rachel Carson Center for Environment and Society.
- De Moor IJ, Bruton MN. 1988. Atlas of alien and translocated indigenous aquatic animals in southern Africa. Pretoria: South African National Scientific Programmes Report no.144.
- Driver A, Nel JL, Snaddon K, Murray K, Roux D, Hill L, Swartz ER, Manuel J & Funke N. 2011. Implementation Manual for Freshwater Ecosystem Priority Areas. WRC Report No. 1801/1/11. ISBN 978-1-4312-0147-1. Pretoria.
- 32. Du Preez M & Lee DE. 2010. The contribution of trout fly fishing to the economy of Rhodes, North Eastern Cape, South Africa. Development Southern Africa.
- 33. Eaton JG, McCormick JH, Goodno BE, O'Brien DG, Stefany HG, Hondzo M & Scheller RM. 1995. A field information-based system for estimating fish temperature tolerances. Fisheries 20(4):10-18.
- 34. EKZN Wildlife 2011. uKhahlamba Drakensberg Park World Heritage Site: Integrated Management Plan. Version 1.0 (2011), Ezemvelo KZN Wildlife, Pietermaritzburg.
- 35. Ellender BR, Woodford DJ, Weyl OLF and Cowx G. 2014a. Review Paper: Managing conflicts arising from fisheries enhancements based on non-native fishes in southern Africa. Journal of Fish Biology 85.
- 36. Ellender BR, Weyl OLF. 2014b. A review of current knowledge, risk and ecological impacts associated with non-native freshwater fish introductions in South Africa. Aquatic Invasions Volume 9, Issue 2: 117–132.
- 37. Elliott JM. 1994. Quantitative ecology and the sea trout. Oxford University Press, Oxford.
- 38. Elliott J. 2000. Pools as refugia for brown trout during two summer droughts: trout responses to thermal and oxygen stress. Journal of Fish Biology 56: 938–948.
- Elliot JM & Hurley MA. 2001. Optimum energy intake and gross efficiency of energy conversion for brown trout, *Salmo trutta*, feeding on invertebrates or fish. Institute of Freshwater Ecology, NERC Centre for Ecology and Hydrology, The Windermere Laboratory, Ambleside, Cumbria.

- 40. Elliot JM & Hurley MA. 2008. Daily energy intake and growth of piscivorous brown trout, *Salmo trutta*. Institute of Freshwater Ecology, NERC Centre for Ecology and Hydrology, The Windermere Laboratory, Ambleside, Cumbria.
- 41. EPA. 1998. Guidelines for Ecological Risk Assessment. US Environmental Protection Agency, Washington D.C.
- 42. EU Commission. 2000. Communication from the Commission on the Precautionary Principle. European Commission, Brussels.
- 43. FAO 2010-2018. Cultured Aquatic Species Information Programme. *Salmo trutta*. In: FAO Fisheries and Aquaculture Department [online]. Rome. Updated 01 January 2012. <u>http://www.fao.org/fishery/</u>
- 44. FAO. 2016. State of World Fisheries and Aquaculture Report. FAO, Rome.
- 45. Fernandes TF, Eleftheriou A, Ackefors *et al.* 2002. The Management of the Environmental Impacts of Aquaculture. Scottish Executive, Aberdeen, UK.
- 46. FishBase, 2003. Species profile Salmo trutta Brown Trout.
- 47. Fitzpatrick M, Hargrove W. 2009. The projection of species distribution models and the problem of nonanalog climate. Biodiversity and Conservation 18: 2255–2261.
- 48. Fletcher WJ, Chesson J, Fisher M, Sainsbury KJ, Hundloe T, Smith ADM, Whitworth B. 2003. National application of sustainability indicators for Australian fisheries. Final Report to Fisheries Research and Development Corporation.
- 49. Fletcher WJ. 2005. The application of qualitative risk assessment methodology to prioritize issues for fisheries management. ICES Journal of Marine Science
- 50. Fletcher WJ. 2015. Review and refinement of an existing qualitative risk assessment method for application within an ecosystem-based management framework. ICES Journal of Marine Science.
- 51. Freyhof, J. 2011. Salmo trutta. The IUCN Red List of Threatened Species 2011.
- 52. Froese R & Pauly D. Editors. 2017. FishBase. Electronic publication. www.fishbase.org
- 53. Fuller P. 2000. Nonindigenous fishes *Salmo trutta*. Non-indigenous Exotic Species website, US Geological Survey.
- 54. Fuller P, Larson J, Fusaro A, Makled TH & Neilson M. 2018. *Salmo trutta* Linnaeus, 1758: U.S. Geological Survey, Nonindigenous Aquatic Species Database, Gainesville, Florida.
- 55. Garrett E, Spencer dos Santos CL, Jahncke ML. 1997. Public, animal, and environmental health implications of aquaculture.
- 56. Global Invasive Species Database (GISD). 2017. Species profile: Salmo trutta. Downloaded from http://www.iucngisd.org/gisd/search.php
- 57. Hayes KR, Regan HM, Burgman MA. 2007. Introduction to the concepts and methods of uncertainty analysis. Environmental Risk Assessment of Genetically Modified Organisms: Methodologies for Transgenic Fish.
- 58. Heacox CE. 1974. "Back Cast". The Complete Brown Trout. New York: Winchester Press.
- 59. Hinrichsen E. 2007. Generic Environmental Best Practice Guideline for Aquaculture Development and Operation in the Western Cape. Division of Aquaculture, Stellenbosch University Report. Provincial Government of the Western Cape, Department of Environmental Affairs & Development Planning, Cape Town.
- 60. Hinrichsen E. 2013. EIA Guideline for Aquaculture in South Africa: As gazetted in Government Notice 101 of 2013 by the Department of Environmental Affairs.
- 61. Integrated Taxonomic Information System (ITIS). 2015. *Salmo trutta*. Integrated Taxonomic Information System, <u>http://www.itis.gov</u>.
- 62. IUCN. 2014. The IUCN Red List of Threatened Species.

- 63. Jubb RA. 1967. Freshwater fishes of southern Africa. Balkema, Cape Town.
- 64. Kapuscinski AR, Hayes KR, Li S, Dana G (eds). 2007. Environmental Risk Assessment of Genetically Modified Organisms. Volume 3: Methodologies for Transgenic Fish. Oxfordshire, UK.
- 65. Karssing RJ. 2010. Influence of waterfalls on patterns of association between trout and Natal cascade frog *Hadromophryne natalensis* tadpoles in two headwater streams of the uKhahlamba Drakensberg Park World Heritage Site. MSc.Thesis, University of South Africa, Pretoria.
- 66. Kenneth R, Johnson J & Wright E. 1986. Female brown trout × Atlantic salmon hybrids produce gynogens and triploids when backcrossed to male Atlantic salmon. Aquaculture. Volume 57, Issues 1–4.
- 67. Kleynhans CJ. 1999. The development of a fish index to assess the biological integrity of South African rivers. Water SA 25 (3) 265-277.
- Kleynhans CJ, Thirion C. Moolman J. 2005. A Level I River Ecoregion Classification System for South Africa, Lesotho and Swaziland. Resource Quality Services, Department of Water Affairs and Forestry, Pretoria, South Africa.
- Kleynhans CJ, Louw MD. 2007. Module A: Eco Classification and Eco Status determination in River Eco Classification: Manual for Eco Status Determination. Joint Water Research Commission and Department of Water Affairs and Forestry.
- 70. Kleynhans CJ, Louw MD, Moolman J. 2007. Reference frequency of occurrence of fish species in South Africa. Department of Water Affairs and Forestry (Resource Quality Services) and Water Research Commission.
- 71. Landis WG. 2004. Ecological risk assessment conceptual model formulation for non-indigenous species. Risk Analyses 24: 847-858.
- 72. Leung B., Lodge, D.M., Finnoff, D., Shogren, J.F., Lewis, M.A. & Lamberti, G. 2002. An ounce of prevention or a pound of cure: bioeconomic risk analysis of invasive species. Proceedings of the Royal Society of London B 269: 2407-2413.
- 73. Lockwood JL, Hoopes MF, Marchetti MP. 2007. Invasion Ecology. Blackwell Publishing: Oxford.
- 74. MacLeod G, Midtlyng A, Miossec PJ *et al.* 2008. Risk assessment protocols and decision making tools for use of alien species in aquaculture and stock enhancement. EU Co-ordination Action Project: IMPASSE Environmental impacts of alien species in aquaculture. Deliverable Report.
- 75. Marr SM, Ellender BR, Woodford DJ, Alexander ME, Wasserman RJ, Ivey P, et. Al. 2017. Evaluating invasion risk for freshwater fishes in South Africa. Bothalia 47(2).
- 76. McDowall RM 1990. New Zealand Freshwater Fishes: a natural history and guide. Auckland, Heinemann Reed.
- 77. McIntosh AR, McHugh PA, Budy, P. 2012. *Salmo trutta L*. (brown trout). In: Francis RA (Ed): A handbook of global invasive fishes. Earthscan, Oxon, UK.
- 78. McVicar AH. 2004. Management actions in relation to the controversy about salmon lice infections in fish farms as a hazard to wild salmonid populations. Aquaculture Research.
- 79. Midlen A, Redding T. 1998. Environmental Management for Aquaculture. Chapman & Hall, London.
- 80. Molony B. 2001. Environmental requirements and tolerances of rainbow trout (*Oncorhynchus mykiss*) and brown trout (*Salmo trutta*) with special references to South Australia: A Review. Fisheries Research Report Western Australia.
- 81. Moore SE, Larson gl, Ridley B. 1986. Population control of exotic rainbow trout in streams of a natural area park. Environmental Management Vol 10. Issue 2.
- 82. Nash CE, Burbridge PR, Volkman JK. 2005. Guidelines for the Ecological Risk Assessment of Marine Aquaculture. NOAA Technical Memorandum.

- 83. Newton C. 2013. The Trout in India. The Trout's Tale The Fish That Conquered an Empire. Ellesmere, Shropshire: Medlar Press.
- 84. NIWA, 2001. Fish ID guides National Institute of Water and Atmospheric Research.
- 85. Novinger, D.C. & Rahel, F.J. 2003. Isolation management with artificial barriers as a conservation strategy for cutthroat trout in headwater streams. Conservation Biology 17: 1–11.
- 86. O'Sullivan AJ. 1992. Aquaculture and user conflicts. Aquaculture and the environment.
- 87. Picker MD, Griffiths CL. 2011. Alien and Invasive Animals A South African Perspective. Randomhouse/Struik, Cape Town, South Africa.
- 88. Pike T. 1980. An historical review of freshwater fish hatcheries in Natal. Piscator 106 49-53.
- 89. Pillay TVR. 1992. Aquaculture and the environment. Fishing New Books, Oxford.
- 90. Piper RG. 1982. Fish Hatchery Management. United States Department of the Interior, Fish and Wildlife Service, Washington, DC.
- 91. Quillet E, Faure A, Chevassus B, Krieg F, Harache Y, Arzel J, Metailler R & Boeuf G. 1992. The potential of sea trout (*Salmo trutta L*.) for mariculture. Búvísindi, Icelandic Agricultural Science 6:63-76.
- 92. Rivers-Moore NA, Fowles B & Karssing RJ. 2013. Impacts of trout on aquatic macroinvertebrates in three Drakensberg rivers in KwaZulu-Natal, South Africa. African Journal of Aquatic Science, 38:1, 93-99.
- 93. Rochard E & Elie P. 1994. La macrofaune aquatique de l'estuaire de la Gironde. Contribution au livre blanc de l'Agence de l'Eau Adour Garonne. Bordeaux, France.
- 94. Shelton JM, Samways MJ, Day JA. Biological Invasions (2015) 17(1): 365-379.
- 95. Shelton JM, Bird MS, Samways MJ, Day JA. 2017. Non-native rainbow trout (*Oncorhynchus mykiss*) occupy a different trophic niche to native Breede River redfin (*Pseudobarbus burchelli*) which they replace in South African headwater streams. Ecol. Freshw Fish. 26: 484 496.
- 96. Shelton JM, Weyl OLF, Chakona A, Ellender BR, Esler KJ, Impson ND, Jordaan MS, Marr SM, Ngobela T, Paxton BR, Van der Walt J, Dallas HF. 2017. Vulnerability of Cape Fold Ecoregion freshwater fishes to climate change and other human impacts. Aquatic Conserv: Mar Freshw. Ecosyst. 28:68 77.
- 97. Skelton P. 2001. A complete guide to the freshwater fishes of Southern Africa. Struik Publishers, Cape Town.
- 98. Smith MM, Heemstra PC. 2003 (eds). Smiths' Sea Fishes. Struik, Cape Town.
- 99. Swartz E. 2012. Summary of the mapping process for alien invasive fishes for NEM:BA. Prepared for the South African National Biodiversity Institute.
- 100. Vandeputte M, Storset A, Kause A & Henryon M. 2008. A review on breeding and reproduction of European aquaculture species: Brown Trout (*Salmo trutta*).
- 101. Vose D. 2008. Risk Analysis: A Quantitative Guide. 3rd ed. West Sussex, England: John Wiley & Sons.
- 102.Wise RM, Van Wilgen BW, Hill MP, Schulthess F, Tweedle D, Chabi-Olay A and Zimmerman HG. 2007. The economic impact and appropriate management of selected invasive alien species on the African continent. Final Report prepared for the Global Invasive Species Programme. CSIR Report.
- 103. Welcomme RL. 1988. International introductions of inland aquatic species. FAO Fisheries Technical Paper.
- 104.Weyl OLF, Ellender BR, Ivey P, Jackson MC, Tweddle D, Wasserman RJ, Woodford DJ, Zengeya T. 2018. Africa: Brown Trout Introductions, Establishment, Current Status, Impacts and Conflicts. John Wiley & Sons Ltd.

APPENDIX 1. Risk scoring methodology for Brown trout and guidance supplied by the F-ISK toolkit (Copp et al. 2008)

(For the following South African Ecoregions: Limpopo Plain; Soutpansberg; Lowveld; North Eastern Highlands; Northern Plateau; Waterberg; Western Bankenveld; Bushveld Basin; Lebombo Uplands; Natal Coastal Plain; North Eastern Uplands; North Eastern Coastal Belt; Western Coastal Belt; Nama Karoo; Namaqua Highlands; Orange River Gorge; Southern Kalahari; Ghaap Plateau; and Eastern Coastal Belt).

	Risk query:			
Question	Biogeography/historical	Reply	Comments & References	Certainty
1	Is the species highly domesticated or cultivated for commercial, angling or	Y	Skelton 2001	4
	ornamental purposes?			
	Guidance: This taxon must have been grown deliberately and subjected to			
	substantial human selection for at least 20 generations or is known to be easily			
	reared in captivity (e.g. fish farms, aquaria or garden ponds).			_
2	Has the species become naturalised where introduced?	Y	Picker & Griffiths 2011	4
	Guidance: The taxon must be known to have successfully established self-			
	sustaining populations in at least one habitat other than its usual habitat (e.g. lotic			
•	vs lentic) and persisted for at least 50 years (response modifies the effect of Q1).	V	E	
3	Does the species have invasive races/varieties/sub-species?	Y	Freyhof 2011	4
	<i>Guidance</i> : This question emphasizes the invasiveness of domesticated, in particular			
4	ornamental, species (modifies the effect of Q1).	1	Klovenhana at al 2005: Skalton	4
4	Is species reproductive tolerance suited to climates in the risk assessment area (1-low, 2-intermediate, 3-high)?	I	Kleynhans <i>et al.</i> 2005; Skelton 2001	4
	<i>Guidance</i> : Climate matching is based on an approved system such as GARP or		2001	
	Climatch. If not available, then assign the maximum score (2).			
5	What is the quality of the climate match data (1-low; 2-intermediate; 3-high)?	2	Kleynhans <i>et al</i> . 2005	3
Ŭ	<i>Guidance</i> : The quality is an estimate of how complete are the data used to generate	-		0
	the climate analysis. If not available, then the minimum score (0) should be			
	assigned.			
6	Does the species have broad climate suitability (environmental versatility)?	N	Rubin 1998; Skelton 2001	3
	Guidance: Output from climate matching can help answer this, combined with the			
	known versatility of the taxon as regards climate region distribution. Otherwise the			
	response should be based on natural occurrence in 3 or more distinct climate			
	categories, as defined by Koppen or Walter (or based on knowledge of existing			
	presence in areas of similar climate).			
7	Is the species native to, or naturalised in, regions with equable climates to the	N	Rubin 1998; Skelton 2001	4

	risk assessment area?			
	Guidance: Output from climate matching will help answer this, but in absence of			
	this, the known climate distribution (e.g. a tropical, semi-tropical, south temperate,			
	north temperate) of the taxon's native range and the 'risk area' (country/region/area			
	for which the FISK is being run) can be used as a surrogate means of estimating.			
8	Does the species have a history of introductions outside its natural range?	Y	ISSG 2012	4
	<i>Guidance</i> : Should be relatively well documented, with evidence of translocation and introduction.			
9	Has the species naturalised (established viable populations) beyond its native	Y	ISSG 2012	4
	range?			
	Guidance: If the native range is not well defined (i.e. uncertainty about it exists), or			
	the current distribution of the organism is poorly documented, then the answer is "Don't know".			
10	In the species' naturalised range, are there impacts to wild stocks of angling	?	No record of this	2
	or commercial species?			
	Guidance: Where possible, this should be assessed using documented evidence of			
	real impacts (i.e. decline of native species, disease introduction or transmission),			
	not just circumstantial or opinion- based judgments.			
11	In the species' naturalised range, are there impacts to aquacultural, aquarium	?	No record of this	2
	or ornamental species?			
	Guidance: Aquaculture incurs a cost from control of the species or productivity			
	losses. This carries more weight than Q10. If the types of species is uncertain, then			
	the yes response should be placed here for more major species, particularly if the			
	distribution is widespread.			
12	In the species' naturalised range, are there impacts to rivers, lakes or amenity	Y	Eutrophication from farming	3
	values?			
	Guidance: Documented evidence that the species has altered the structure or			
13	function of natural ecosystems. Does the species have invasive congeners?	Y	S. salar, O. mykiss (ISSG 2012)	4
15	<i>Guidance</i> : One or more species within the genus are known to be serious pests.	T	S. Salar, O. Mykiss (133G 2012)	4
14	Is the species poisonous, or poses other risks to human health?	N	No record of this	4
14	<i>Guidance</i> : Applicable if the taxon's presence is known, for any reason, to cause	IN		4
	discomfort or pain to animals.			
15	Does the species out-compete with native species?	Y	Cambray 2003; Skelton 1987	4
	<i>Guidance:</i> Known to suppress the growth of native species, or displace from the	•		-
	microhabitat, of native species.			
16	Is the species parasitic upon other species?	N	No record of this	3
	Guidance: Needs at least some documentation of being a parasite of other species			

	(e.g. scale or fin nipping such as known for topmouth gudgeon, blood- sucking such as some lampreys).			
17	Is the species unpalatable to, or lacking, natural predators? Guidance: This should be considered with respect to where the taxon is likely to be present and with respect to the likely level of ambient natural or human predation, if any.	N	No reference	4
18	Does species prey on a native species (e.g. previously subjected to low (or no) predation)? Guidance: There should be some evidence that the taxon is likely to establish in a hydrosystem that is normally devoid of predatory fish (e.g. amphibian ponds) or in river catchments in which predatory fish have never been present.	Y	Skelton 1987	4
19	Does the species host, and/or is it a vector, for recognised pests and pathogens, especially non-native? Guidance: The main concerns are non-native pathogens and parasites, with the host being the original introduction vector of the disease or as a host of the disease brought in by another taxon.	Y	Vandeputte 2008	4
20	Does the species achieve a large ultimate body size (i.e. > 10 cm FL) (more likely to be abandoned)? Guidance: Although small-bodied fish may be abandoned, large-bodied fish are the major concern, as they soon outgrow their aquarium or garden pond.	Y	Picker & Griffiths 2011	4
21	Does the species have a wide salinity tolerance or is euryhaline at some stage of its life cycle? Guidance: Presence in low salinity water bodies (e.g. Baltic Sea) does not constitute euryhaline, so minimum salinity level should be about 15%.	Y	Freyhoff 2011	4
22	Is the species desiccation tolerant at some stage of its life cycle? Guidance: Should be able to withstand being out of water for extended periods (e.g. minimum of one or more hours).	N	No air-breathing organ	3
23	Is the species tolerant of a range of water velocity conditions (e.g. versatile in habitat use)? Guidance: Species that are known to persist in a wide variety of habitats, including areas of standing and flowing waters (over a wide range of velocities: 0 to 0.7 m per sec).	N	Needs fast flowing water (Rubin 1998; Skelton 2001)	4
24	Does feeding or other behaviours of the species reduce habitat quality for native species? Guidance: There should be evidence that the foraging results in an increase in suspended solids, reducing water clarity (e.g. as demonstrated for common carp).	?	No record of this	2
25	Does the species require minimum population size to maintain a viable population?	Y	Need certain number to prevent inbreeding (no reference)	3

	<i>Guidance</i> : If evidence of a population crash or extirpation due to low numbers (e.g.			
	overexploitation, pollution, etc.), then response should be 'yes'.			
26	Is the species a piscivorous or voracious predator (e.g. of native species not	Y	Picker & Griffiths 2011	4
	adapted to a top predator)?			
	Guidance: Obligate piscivores are most likely to score here, but some facultative			
	species may become voracious when confronted with naïve prey.		01 - 11	
27	Is the species omnivorous?	Y	Skelton 2001	4
	Guidance: Evidence exists of foraging on a wide range of prey items, including			
00	incidental piscivory.	V	Olyaltan 0004	4
28	Is the species planktivorous?	Y	Skelton 2001	4
00	Guidance: Should be an obligate planktivore to score here.	X	01.01/0.0004	
29	Is the species benthivorous?	Y	Skelton 2001	4
20	<i>Guidance</i> : Should be an obligate benthivore to score here.	N 1	E	0
30	Does it exhibit parental care and/or is it known to reduce age-at-maturity in	Ν	Freyhoff 2011	3
	response to environment?			
04	<i>Guidance</i> : Needs at least some documentation of expressing parental care.	Y	Nie weferene ee	4
31	Does the species produce viable gametes?	Y	No reference	4
20	Guidance: If the taxon is a sub-species, then it must be indisputably sterile.	N	No poting opposing to Africa	
32	Does the species hybridize naturally with native species (or uses males of	IN	No native congeners in S. Africa	4
	native species to activate eggs)? Guidance: Documented evidence exists of interspecific hybrids occurring, without			
	assistance under natural conditions.			
33	Is the species hermaphroditic?	N	No reference	4
33	<i>Guidance:</i> Needs at least some documentation of hermaphroditism.	IN	NO reference	4
34	Is the species dependent on presence of another species (or specific habitat	N	No reference	4
34	features) to complete its life cycle?	IN	No reference	4
	Guidance: Some species may require specialist incubators (e.g. unionid mussels			
	used by bitterling) or specific habitat features (e.g. fast flowing water, particular			
	species of plant or types of substrata) in order to reproduce successfully.			
35	Is the species highly fecund (>10,000 eggs/kg), iteropatric or have an	N	No reference	4
00	extended spawning season?			т
	Guidance: Normally observed in medium-to-longer lived species.			
36	What is the species' known minimum generation time (in years)?	1	Froese & Pauly 2011	3
00	<i>Guidance</i> : Time from hatching to full maturity (i.e. active reproduction, not just	•		Ū
	presence of gonads). Please specify the number of years.			
37	Are life stages likely to be dispersed unintentionally?	Y	No reference	3
	<i>Guidance</i> : Unintentional dispersal resulting from human activity.	•		5
38	Are life stages likely to be dispersed intentionally by humans (and suitable	Y	Cambray 2003	3

	habitats abundant nearby)? <i>Guidance</i> : the taxon has properties that make it attractive or desirable (e.g. as an angling amenity, for ornament or unusual appearance).			
39	Are life stages likely to be dispersed as a contaminant of commodities? <i>Guidance</i> : Taxon is associated with organisms likely to be sold commercially.	?	Depends on management practices	2
40	Does natural dispersal occur as a function of egg dispersal? <i>Guidance</i> : There should be documented evidence that eggs are taken by water currents or displaced by other organisms either intentionally or not.	Ν	Skelton 2001	4
41	Does natural dispersal occur as a function of dispersal of larvae (along linear and/or 'stepping stone' habitats)? <i>Guidance</i> : There should be documented evidence that larvae enter, or are taken by, water currents, or can move between water bodies via connections.	Ν	Skelton 2001	4
42	Are juveniles or adults of the species known to migrate (spawning, smolting, feeding)? Guidance: There should be documented evidence of migratory behaviour, even at a small scale (tens or hundreds of meters).	Y	Froese & Pauly 2011	4
43	Are eggs of the species known to be dispersed by other animals (externally)? <i>Guidance</i> : For example, are they moved by birds accidentally when the waterfowl move from one water body to another?	Ν	Could happen but unlikely	3
44	Is dispersal of the species density dependent? Guidance: There should be documented evidence of the taxon spreading out or dispersing when its population density increases.	?	No record of this	2
45	 Any life stages likely to survive out of water transport? Guidance: There should be documented evidence of the taxon being able to survive for an extended period (e.g. an hour or more) out of water. (Note that this is similar to question 22. this is an error with the FISK toolkit and the creators will be alerted. for the purposes of this study, the answer has been repeated). 	Ν	No record of this	3
46	Does the species tolerate a wide range of water quality conditions, especially oxygen depletion & high temperature? Guidance: This is to identify taxa that can persist in cases of low oxygen and elevated levels of naturally occurring chemicals (e.g. ammonia).	Ν	Rubin 1998	4
47	Is the species susceptible to piscicides? Guidance: There should be documented evidence of susceptibility of the taxon to chemical control agents.	Y	Lintermans & Raadik 2003	4
48	Does the species tolerate or benefit from environmental disturbance? <i>Guidance:</i> The growth and spread of some taxa may be enhanced by disruptions or unusual events (floods, spates, desiccations), especially human impacts.	?	No record of this	2

49	Are there effective natural enemies of the species present in the risk	?	No record of this	2
	assessment area?			
	Guidance: A known effective natural enemy of the taxon may or may not be present			
	in the Risk Assessment area. The answer is 'Don't know' unless a specific			
	enemy/enemies is known.			